WATERCARE SERVICES LIMITED

AGENDA | Board meeting | 19/12/2014

Venue Watercare Boardroom, Level 2, 73 Remuera Road, Newmarket

Time 10:30am

Open Public Meeting

Item	Spokesperson	Action sought at	Supporting	Section
		governance meeting	Material	Page
1. Apologies	Chair	Record Apologies		
2. Minutes of Meeting	Chair	 Approve Board Meeting Minutes 21 November 2014 	Minutes 21 November 2014	1 - 2
3. Directors' Corporate Governance Items	Chair	Corporate Planner 2014 Corporate Planner 2015 Review Disclosure of Interests Organisational Chart	Corporate Planners Disclosure of Interests Organisational Chart	1 2 3 – 4 5
4. Chief Executive's Report and Scorecard	R Jaduram	Note the Chief Executive's report Health and Safety Customer Services Infrastructure and Planning Operations Finance Board Correspondence Execution of Documents Communications Working with Local Boards Statutory Planning Long Term Plan 2015-2025 Letter of Expectation and 2015/18 Statement of Intent Auckland Housing Accord	Chief Executive's Report	1 - 39
5. Application of Sodium Fluoroacetate (1080) in the Hunua Catchments	D Worsnop	Receive paper	Paper	1 - 3
6. General Business	Chair			

Date of next Meeting – 4 February 2015 Location – Watercare Services, 73 Remuera Road, Newmarket

MINUTES

SUBJECT WATERCARE SERVICES BOARD MEETING

VENUE Visitor Centre - Mangere Wastewater Treatment Plant, Island Road, Mangere, Auckland

DATE 21 November 2014

TIME 13:00

STATUS Open Session

	Present:	In Attendance:	Public in Attendance:
	M Allen D Clarke (Chairman) N Crauford P Drummond C Harland J Hoare T Lanigan D Thomas A Delany (Board Observer)	R Chenery R Fisher D Hawkins R Jaduram T Langridge B Monk J Redwood B Taplin G Wood D Worsnop	Three members of the public
1.	Apologies There were no apologies.		
2.	Minutes of Previous Meeting The Board resolved that the M 09:00, be confirmed as correct.		soard meeting held on 22 October 2014 at
3.	Corporate Governance Item Corporate Planner 2014 The Corporate Planner 2015 Corporate Planner 2015 The Corporate Planner for 2015 Disclosure of Interests The disclosure of interests was Organisational Chart The organisational chart was not	was noted. was noted. noted.	
4.	 Operations David Worsnop noted that dar situation has been modelled there will be sufficient yield available. Statutory Planning 	ocus Area 7, Sustainable Environme m levels remain below average and which demonstrates that with prude ailable.	ent, that urban and rural be separated. a dry summer is predicted. However, the ent use of the Waikato River source that ontinues to keep abreast of the latest

	developments in the operation of wastewater treatment plants, and is informing staff of evolving issues – for example, Ebola.
	General Business
5.	There was no general business.
	The public section of the meeting closed at 1.30p.m.

*NOTE

Rainforest Express: The Board dealt with the matter of the Rainforest Express at its confidential meeting on 21 November 2014. At that meeting, the Board resolved to approve the communications plan relating to the closure of the Rainforest Express. The Board expressed regret at the need to close the Waitakere Tramlines to the public given their popularity. However, the Board had to make that decision given the significant risks to public safety.

OL :		
Chairman		
Onamian		

CERTIFIED AS A TRUE AND CORRECT RECORD

2014 BOARD PLANNER

						2014						
	January	February	March	April	May	June	July	August	September	October	November	December
Board Meeting		^4 Feb New market 27 Feb Jubliee	13 March New market (Workshop)	(Easter See May)	1 May Jubilee 29 May Jubilee*	27 June Jubliee	31 July New market	21 Aug New market	19 Sept New market	22 Oct New market*	21 Nov Mangere	19 Dec New market
Health & Safety Committee		27 Feb Jubliee		(Easter See May)	1 May Jubilee 29 May Jubilee*	27 June Jubliee	31 July New market	21 Aug New market	19 Sept New market	22 Oct New market		19 Dec New market
Audit + Risk Committee Meeting		^4 Feb New market			6 May New market		^31 July New market	19 Aug New market			11 Nov New market	
Capital Projects Working Group		4 Feb New market			23 May New market				16 Sept New market			
Remuneration Committee		27 Feb Jubilee (follow's Board Meeting)			29 May Jubliee	30 June New market	30 July New market 5:30pm	21 August New market (follow's Board meeting) 1pm	19 Sept New market (follow s Board meeting) 1pm			
Statement of Intent		Approval of Draft 2014-2017 SOI	1 March Draft SOI to shareholder		Present shareholder SOI feedback at public meeting	Final 2014-2017 SOI issued to shareholder			Key da	Work on 20 tes yet to be advi	15-2018 Sol sed by Auckland (Council
Shareholder Interaction**		26 Feb LTP scene-setting session 27 Feb Quarterly report due to Council	4 March CCO Governance and Monitoring Committee		19 May Quarterly report due to Council	3 June Quarterly briefing to Council	9 July Joint w orkshop w ith Councillors 7 July - LTP w orkshop 25 July LTP w orkshop	15 August Quarterly report due to Council	26 Sept Draft LTP financials due		12 Nov Quarterly report due to Council	
Key Finance Decisions		27 Feb Approval of 2014/15 input to Auckland Council Annual Plan			29 May Approval of 2014/15 Budget			21 Aug Approval of 2013/14 Annual Report	26 Sept Draft LTP financials		on 2015/25 LTP a to be advised by A	
Other	Qtr Statutory Compliance Reporting				Qtr Statutory Compliance Reporting		Qtr Statutory Compliance Reporting			Qtr Statutory Compliance Reporting		

Statutory public Board meeting - deputations invited
 Extraordinary Audit & Risk and Board Meeting to meet shareholder half year and annual report timeline

WATERCARE BOARD PLANNER 2015

		74 Feb Newmarket 19 March Newmarket 30 April 29 May 26 June 31 July 20 Aug 25 Sept 29 Oc 26 Feb Newmarket Newmarket Newmarket Newmarket Newmarket Newmarket Newmarket Newmarket										
	January	February	March	April	May	June	July	August	September	October	November	December
Board Meeting		Newmarket 26 Feb					•			29 Oct Newmarket*	19 Nov Newmarket	16 Dec Newmarket
Health & Safety Committee Meeting		26 Feb Newmarket	19 March Newmarket	30 April Newmarket	29 May Newmarket*	26 June Newmarket	31 July Newmarket	20 Aug Newmarket	25 Sept Newmarket	29 Oct Newmarket*	19 Nov Newmarket	16 Dec Newmarket
Health & Safety Committee Workshops		5 Feb Newmarket	5 March Newmarket	2 April Newmarket	7 May Newmarket	4 June Newmarket	2 July Newmarket	6 Aug Newmarket	3 Sept Newmarket	1 Oct Newmarket	5 Nov Newmarket	3 Dec Newmarket
Audit + Risk Committee Meeting		'4 Feb Newmarket			6 May Newmarket		∕31July Newmarket	17 Aug Newmarket			10 Nov Newmarket	
Capital Projects Working Group		4 Feb Newmarket										
Remuneration Committee		26 Feb Newmarket 1pm		30 April Newmarket 1pm				31 August Newmarket 1pm			19 Nov Newmarket 1pm	
Statement of Intent		Approval of Draft 2015-2018 SOI	1 March Draft SOI to shareholder		Present shareholder SOI feedback at public meeting	Final 2015- 2018 SOI issued to shareholder			Key da		016-2019 Sol ised by Auckland	Council
Shareholder Interaction**												
Key Finance Decisions					29 May Approval of 2015/16 Budget			20 Aug Approval of 2014/15 Annual Report				
Other		Qtr Statutory Compliance Reporting		Qtr Statutory Compliance Reporting			Qtr Statutory Compliance Reporting			Qtr Statutory Compliance Reporting		

^{*} Statutory public Board meeting - deputations invited

Extraordinary Audit & Risk and Board Meeting to meet shareholder half year and annual report timeline
 ** 2015 timetable yet to be confirmed by Auckland Council

Report to the Board of Watercare Services Limited

Subject: Disclosure of Interests

Date: 8 December 2014

Section 140 of the Companies Act 1993 requires disclosure of interests of a director to the Board. Set out below are the disclosures of interests received as at the date of this report.

Director	Interest
David Clarke	Chairman, TRGG Ltd – Radiology Services
	 Chairman, NZ Institute of Rural Health
	 Chairman, Skin Institute
	 Director, Hawkins Watts Ltd
	 Director, Cranleigh Merchant Bankers
	 Director, FarmIQ Systems Ltd
	- Director, Ngai Tahu Tourism Ltd
	 Director, Hynds Group Ltd
	 Trustee, South Auckland Foundation (Middlemore/CMDHB)
	 Chairman, Health Alliance Limited
	 Chairman, Jucy Group Limited
Peter Drummond	 Chairman, Appliance Connection Ltd
	 Chairman, Watercare Harbour Clean Up Trust
	 Chairman, Variety Medical Missions South Pacific
	 Chairman, Ngati Whatua o Orakei Whai Maia
	 Chairman, Variety International Childrens Charity
	 Director, NARTA New Zealand Ltd
	 Director, NARTA International PTY Ltd
	 Panel member , Fire Review, Dept Internal Affairs
Catherine Harland	 Director, McHar Investments Ltd
	 Director, Interface Partners Ltd
	 Trustee, One Tree Hill Jubilee Educational Trust
	 Member, Auckland Regional Amenities Funding Board
Tony Lanigan	 Director and Shareholder, A G Lanigan & Associates (2007) Limited
	 Shareholder, Fletcher Building
	 Director, Habitat for Humanity New Zealand Limited
	 Director and Shareholder, Lanigan Trustee Limited
	 Director and Shareholder, Lanison and Associates Limited
	 Director and Chair, NZ Housing Foundation Limited
	 Director, Tamaki Makaurau Community Housing Limited
	 Director, NZ Transport Agency (NZTA)
	Member, Ministry of Health Hospital Redevelopment Partnership
	Group for Canterbury
Mike Allen	 Director, Coats PLC
	 Director, Guinness Peat Group
	 Director, Godfrey Hirst Limited
	 Shareholder, Innoflow
	 Director, Tainui Group Holdings Limited
	Director, Breakwater Consulting Limited
Julia Hoare	 Director, AWF Group Limited

	_	Director, New Zealand Post Limited
	_	Director, The A2 Milk Company Limited
	_	Member, Auckland Committee, Institute of Directors
Nicola Crauford	_	Chair, Wellington Rural Fire Authority
	_	Director, Environmental Protection Authority
	_	Member of Electoral Authority - Cooperative Bank Limited
	_	Senior Consultant - WorleyParsons New Zealand Ltd
	-	Director and Shareholder - Riposte Consulting Limited
	-	Director and Shareholder - Crauford Robertson Consulting
	_	Director and Shareholder - Martin Crauford Limited
	_	Director, Wellington Water Limited
	_	Director, Orion New Zealand Limited
David Thomas	_	Chairman, Ngati Whakaue Tribal Lands Inc
	-	Council Member, Business New Zealand
	-	Board Member, EMA (Northern)
	-	Chairman, Gypsum Board Manufacturers of Australasia

Board Observer

Alex Delany	- Employee - BNZ
-------------	------------------

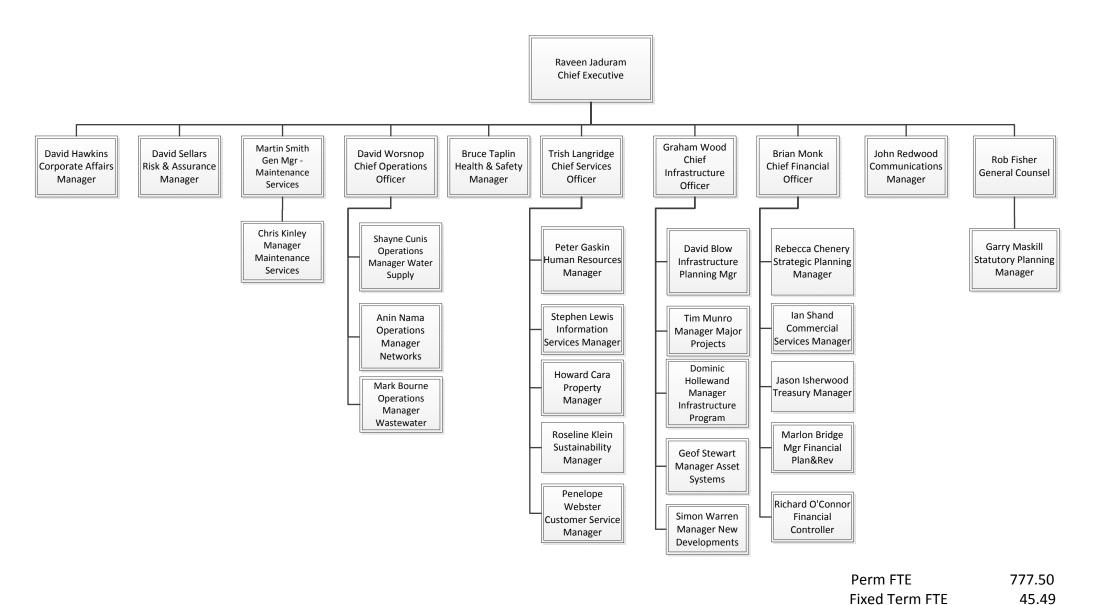
RECOMMENDATION

That the report be noted.

Report prepared by: Approved by:

R Fisher R Jaduram
General Counsel Chief Executive

WATERCARE ORGANISATIONAL CHART TO TIER 3 – NOVEMBER 2014



Casual FTE

Budgeted FTE 14/15

4.07 865.8 On budget, on time, within parameters
Unfavourable but within parameters
Major issue, needs attention

Focus	Performance Measure	SOI	2014/15 Target	Amber Threshold	Red Threshold	Nov-13	Dec-13	Jan-14	Feb-14	Mar-14	Apr-14	May-14	Jun-14	Jul-14	Aug-14	Sep-14	Oct-14	Nov-14
1	Safe and Reliable Water																	
1a	Percentage compliance with MoH drinking water standards for graded plants (annual measure)	Ø	100%	n/a	<100%							Projected resul	t for 2014/15 = 10	00%				
1b	Percentage of metropolitan water treatment plants achieving Grade A (annual measure)	☑	100%	n/a	<100%							Projected resul	t for 2014/15 = 10	00%				
1c	Percentage of metropolitan water supply reticulation achieving Grade A (annual measure)	Ø	100%	n/a	<100%							Projected resul	t for 2014/15 = 10	00%				
1d	Percentage of non-metropolitan water treatment plants achieving Grade A (annual measure)	☑	50%** (2013/14 target = 45%)	n/a	<45%							Projected resul	t for 2014/15 = 50	0%				
1e	Percentage of non-metropolitan water supply reticulation achieving Grade A (annual measure)	☑	50%** (2013/14 target = 25%)	n/a	<25%							Projected resul	t for 2014/15 = 70	0%				
1f	Percentage of unplanned water shutdowns restored within five hours (12 mth rolling averge)	Ø	≥95%	93% to <95%	<93%	99%	97%	98%	98%	98%	99%	98%	96%	98%	98%	97%	97%	97%
1a	Number of unplanned water interruptions per 1000 connected properties (12 mth rolling average)	☑	≤10	>10 to 12	>12	7.7	7.5	7.6	7.8	8	8.1	8.1	8	7.9	7.8	7.9	7.8	7.7
1i	Unrestricted demand - metropolitan		Unrestricted	Subjective	Restrictions apply	Unrestricted	Unrestricted	Unrestricted	Unrestricted	Unrestricted	Unrestricted	Unrestricted	Unrestricted	Unrestricted	Unrestricted	Unrestricted	Unrestricted	Unrestricted
1j	Unrestricted demand - non-metropolitan		Unrestricted	Subjective	Restrictions apply	Unrestricted	Unrestricted	Unrestricted	Stages 2 - 3 of	Stages 2 - 3 of	Stages 2 - 3 of	Unrestricted	Unrestricted	Unrestricted	Unrestricted	Unrestricted	Unrestricted	Unrestricted
2	Healthy Waterways								Drought Mgmt Plan	Drought Mgmt Plan	Drought Mgmt Plan							
2a	Number of dry weather sewer overflows per 100km of wastewater pipe length per year (12 mth rolling average)	2	≤5	>5 to 7	>7	2.20	1.62	1.78	1.54	1.89	1.90	1.80	1.83	1.94	1.88	1.93	2.04	2.00
			WW network discharge		Consent not lodged				1	1	1							
2b	Average number of wet weather overflows per discharge location	☑	consent lodged and operational	n/a	and operational							Consent lodge	d in September 2	013 and granted	l in June 2014			
2c	Number of sewer bursts and chokes per 1000 properties (12 mth rolling average)	Ø	≤10	>10 to 12	>12	8.60	8.60	8.40	8.30	8.20	8.30	8.50	8.80	8.50	8.40	8.50	8.50	8.40
2d	Percentage of wastewater discharged that is compliant with consent discharge requirements for metropolitan areas	☑	100%	98 to <100%	<98%	100%	100%	100%	100%	100%	100%	100%	100%	100%	100%	100%	100%	100%
2e	Percentage of wastewater discharged that is compliant with consent discharge requirements for non-metropolitan areas	☑	35%	n/a	<35%	64%	64%	64%	64%	64%	64%	64%	64%	65%	65%	65%	65%	65%
					Subsequent													
2f	Number of successful RMA prosecutions against Watercare	☑	0	≥1	prosecutions for same or similar	0	0	0	0	0	0	0	0	0	0	0	0	0
3	Customer Satisfaction				offence													
3a	Percentage of customers surveyed satisfied with Watercare's delivery of water and wastewater services (12 mth rolling aver	r 🗹	≥80%	≥75% to <80%	<75%	86.9%	86.6%	85.6%	87.2%	84.6%	85.5%	88.0%	89.7%	88.7%	88.4%	85.8%	88.1%	88.8%
3b	Percentage of calls answered within 20 seconds (12 mth rolling average)	Ø	≥80%	≥75% to <80%	<75%	82.4%	82.5%	84.6%	85.9%	84.5%	84.1%	82.7%	82.3%	81.8%	82.1%	93.6%	82.6%	82.1%
3c	Number of water quality complaints (taste, odour, appearance) per 1,000 water supply connections (12 mth rolling average)		≤5	>5 to 5.5	>5.5	4.5	4.7	5.5	6.5	6.4	6.3	6.1	5.9	5.9	5.9	6.0	5.9	5.8
3d	Percentage of complaints being 'closed and resolved' within 10 working days (12 mth rolling average)	☑	≥95%	≥90% to <95%	<90%	96.6%	96.0%	95.7%	95.2%	94.7%	94.4%	94.2%	94.2%	94.3%	94.8%	95.0%	95.0%	95.0%
3e	Abandonment rate and call volume (12 mth rolling average)		≤3%	>3% to ≤3.5%	>3.5%	2.2%	2.2%	1.6%	1.4%	1.7%	1.7%	1.9%	2.0%	2.1%	2.1%	2.0%	2.0%	2.1%
3f	Customer correspondence and resolution within 10 working days (12 mth rolling average)		≥95%	≥90% to <95%	<90%	99.3%	99.2%	99.2%	99.3%	99.4%	99.5%	99.5%	99.5%	99.5%	99.7%	99.7%	99.7%	99.7%
3g	Customer experience survey - Maintenance (12 mth rolling average)		≥80%	≥75% to <80%	<75%	85.4%	83.0%	83.0%	82.0%	82.0%	80.0%	82.1%	87.6%	86.4%	84.5%	81.1%	82.9%	84.0%
4	Health, Safety and Wellbeing																	
4a	Lost-time injury frequency rate per million hours worked (12 mth rolling average)	☑	≤5	5 - 7	>7	1.30	1.30	1.29	1.28	1.91	1.91	2.54	2.50	1.88	1.87	2.49	3.71	4.88
4b	Level of ACC workplace management practices accreditation	Ø	Tertiary	Primary Accreditation	Lose Accreditation	Tertiary	Tertiary	Tertiary	Tertiary	Tertiary	Tertiary	Tertiary	Tertiary	Tertiary	Tertiary	Tertiary	Tertiary	Tertiary
4c	Percentage of total hours absent due to illness (12 mth rolling average)	Ø	≤2.5%	>2.5 to 3.5%	>3.5%	1.93%	2.10%	2.13%	2.13%	2.19%	2.24%	2.16%	2.13%	2.13%	2.81%	2.12%	2.10%	2.07%
4d	Percentage of voluntary leavers relative to number of permanent staff (12 mth rolling average)	Ø	≤12%	>12 to 14%	>14%	12.16%	12.52%	12.62%	12.60%	12.51%	12.76%	12.60%	12.50%	12.48%	12.54%	12.08%	11.61%	11.15%
5	Financial		**															
52	Minimum funds flow from operations to interest cover (FFO) before any price adjustment	☑	≥2.5			3.16	3.16	3.15	3.12	3.23	3.21	3.19	3.30	3.34	3.31	3.46	3.38	3.32
EL		☑		2.4 to <2.5	<2.4													
50	Percentage of household expenditure on water supply services relative to the average household income	M	≤1.5%	1.2 to <1.5	>1.5 <98%	0.86%	0.87% 100%	0.88%	0.89% 98%	0.90% 98%	0.90%	0.90% 98%	0.90% 99%	0.90%	0.90%	0.90%	0.90%	0.90% 100%
50	Water & wastewater revenue against budget YTD %		≥100%	≥98% to <100%		100%		99%						100%				
5d	Infrastructure growth charge revenue against budget YTD %		≥100%	≥95% to <100%	<95%	113%	112%	112%	108%	118%	118%	122%	132%	164%	156%	206%	189%	167%
5e	Other revenue against budget YTD %		≥100%	≥95% to <100%	<95%	210%	174%	181%	184%	191%	192%	200%	233%	149%	131%	138%	138%	248%
5f	Controllable costs against budget YTD %		≤100%	>100 to ≤102%	>102%	97%	97%	98%	98%	98%	98%	99%	100%	98%	96%	98%	99%	98%
5g	Total contribution against budget YTD (\$ millions)		+	- \$0.1m to -\$2m	> -\$2m	13.80	13.20	12.10	11.50	14.90	17.20	18.80	29.30	3.60	7.30	15.87	18.18	18.48
5h	Net surplus / deficit before tax against budget YTD (\$ millions)		+	- \$0.1m to -\$2m	> -\$2m	31.80	31.10	23.90	18.30	10.60	5.40	-3.30	-7.30	-1.40	-14.70	-4.63	-22.12	-25.80
5i	Total net borrowing against budget YTD (\$ millions)		-	\$0.1m to \$10m	> \$10m	-32.00	-27.20	-35.10	-38.50	-32.90	-38.50	-37.20	-28.30	-8.10	-19.50	-20.60	-20.40	-25.50
5j	Total 60 days+ debtors (\$ millions)		≤\$3m	>\$3m to ≤3.5	> \$3.5m	3.08	3.45	3.43	3.05	2.98	2.82	2.62	2.07	1.67	1.56	1.34	1.43	1.82
6	Effective Asset Management																	
6a	Percentage of actual capital expenditure relative to budget YTD	☑	≥85% το ≤100%	≥80% το <85%	<80%	93%	100%	94%	93%	98%	95%	96%	100%	68%	91%	84%	84%	86%
-			20070 to 210070	>100% to ≤103%	>103%	3370		J.,0	-5075	5575	55.5	33,0	.00,0		0.70	J.,0	0.70	30,0
/	Sustainable Environment		278+/-5%**															
7a	Per capita consumption (litres / person / day) (12 mth rolling average) - Overall	☑	(2013/14 target = 280+/- 5%)	283 to 290	>290	270	269	266	267	270	270	271	270	270	270	270	269 Sourced from meteri	267
7a1	Per capita consumption (litres / person / day) - Residential Monthly PCC		No specific target - information only			156	160	162	165	161	153	148	145	140	140	141	as a result of actual re 2nd n	eadings occuring every nonth
7a2	Non-Domestic Monthly Water Volume		No specific target - information only			2,994,766	2,988,859	3,005,458	3,049,762	3,373,803	2,958,266	2,899,451	2,773,596	2,837,670	2,801,523	2,701,694	Sourced from meterii as a result of actual re 2nd n	adings occuring every
7b	Percentage of annual potable water network losses (12 mth rolling average) - Overall	Ø	≤13%** (2013/14 target = ≤14%)	>13 to 13.2%	>13.2	14.97%	14.53%	14.28%	14.27%	14.03%	14.10%	14.15%	14.00%	13.97%	13.40%	13.30%	13.45%	13.58%
7b1	Percentage of annual potable water network losses (12 mth rolling average) - Rural		No specific target - information only			27.95%	28.45%	29.05%	29.94%	29.74%	28.64%	27.59%	27.47%	27.26%	26.40%	26.36%	25.92%	25.22%
7b2	Percentage of annual potable water network losses (12 mth rolling average) - Urban		No specific target - information only			13.96%	14.25%	13.95%	13.78%	13.65%	13.65%	13.70%	13.64%	13.51%	13.44%	13.50%	13.42%	13.17%
8	Policy Compliance		,															
8a	Treasury Policy - Committed facilities (liquidity risk)		Within policy	Planned outside policy	Unplanned outside policy	Within policy	Within policy	Within policy	Within policy	Within policy	Within policy	Within policy	Within policy	Within policy	Within policy	Within policy	Within policy	Within policy
8b	Treasury Policy - Fixed interest rate risk		Within policy	Planned outside policy	Unplanned outside	Within policy	Within policy	Within policy	Within policy	Within policy	Within policy	Within policy	Within policy	Within policy	Within policy	Within policy	Within policy	Within policy
8c	Treasury Policy - Credit risk		Within policy	Planned outside policy	policy Unplanned outside	Within policy		Within policy	Within policy	Within policy	Within policy	Within policy	Within policy	Within policy	Within policy	Within policy	Within policy	Within policy
84					policy Unplanned outside													
ou	Treasury Policy - Funding risk		Within policy	Planned outside policy	policy Unplanned outside	Within policy		Within policy	Within policy	Within policy	Within policy	Within policy	Within policy	Within policy	Within policy	Within policy	Within policy	Within policy
8e	Treasury Policy - Foreign exchange risk		Within policy	Planned outside policy	policy	Within policy	Within policy	Within policy	Within policy	Within policy	Within policy	Within policy	Within policy	Within policy	Within policy	Within policy	Within policy	Within policy

^{**} Target has changed from 1 July 2014 (14/15 Statement of Intent)

WATERCARE SCORECARD 2014/15

On budget, on time, within parameters Unfavourable but within parameters
Major issue, needs attention

Focu	s Performance Measure	SOI	2014/15 Target	Amber Threshold	Red Threshold	Nov-13	Dec-13	Jan-14	Feb-14	Mar-14	Apr-14	May-14	Jun-14	Jul-14	Aug-14	Sep-14	Oct-14	Nov-14
201	5/25 LTP Measures																	
9a	The extent to which the local authority's drinking water supply complies with part 4 of the drinking-water standards (bacteria compliance criteria)					Progra	amme of work is un	derway to dev	elop calculation met	nodology and comn	nence data collection	on to commence	reporting from ea	rly 2015				
9b	The extent to which the local authority's drinking water supply complies with part 5 of the drinking-water standards (protozoal compliance criteria)					Progra	amme of work is un	derway to dev	elop calculation met	nodology and comn	nence data collection	on to commence	reporting from ea	rly 2015				
9c	The percentage of real water loss from the local authority's networked reticulation system (rolling 12 mth average)		≤13%	>13 to 13.2%	>13.2	14.97%	14.53%	14.28%	14.27%	14.03%	14.10%	14.15%	14.00%	13.97%	13.40%	13.30%	13.45%	13.58%
9d	Median response time for attendance for urgent call-outs: from the time that the local authority receives notification to the time that service personnel reach the site.					Progra	amme of work is un	derway to dev	elop calculation met	nodology and comn	nence data collection	on to commence	reporting from ea	rly 2015				
9e	Median response time for resolution of urgent calls-outs: from the time that the local authority receives notification to the time that service personnel confirm resolution of the fault or interruption					Progra	amme of work is un	derway to dev	elop calculation met	nodology and comn	nence data collection	on to commence	reporting from ea	rly 2015				
9f	Median response time for attendance for non-urgent call-outs: from the time that the local authority receives notification to the time that service personnel reach the site					Progra	Programme of work is underway to develop calculation methodology and commence data collection to commence reporting from early 2015											
9g	Median response time for resolution of non-urgent call-outs: from the time that the local authority receives notification to the time that service personnel confirm resolution of the fault or interruption					Progra	Programme of work is underway to develop calculation methodology and commence data collection to commence reporting from early 2015											
9h	The total number of complaints received by the local authority about any of the following: a) drinking water clarity b) drinking water taste c) drinking water odour d) drinking water pressure or flow e) continuity of supply f) the local authority's response to any of these issues expressed per 1000 connections to the local authority's networked reticulation system					Progr	Programme of work is underway to develop calculation methodology and commence data collection to commence reporting from early 2015											
9i	The average consumption of drinking water per day per resident within the territorial authority district (rolling 12 mth average)		278+/-5%** (2013/14 target = 280+/- 5%)	283 to 290	>290	270	269	266	267	270	270	271	270	270	270	270	269	267
9j	The number of dry weather overflows from the territorial authority's sewerage system, expressed per 1000 sewerage connections to that sewerage system					Progra	amme of work is un	derway to dev	elop calculation met	nodology and comn	nence data collectio	on to commence	reporting from ea	rly 2015				
9k	Compliance with the territorial authority's resource consents for discharge from its sewerage system measured by the number of: a) abatement notices b) infringement notices c) enforcement orders d) convictions received by the territorial authority in relation to those resource consents					Progr	amme of work is un	derway to dev	elop calculation met	nodology and comn	nence data collectic	on to commence	reporting from ea	rly 2015				
91	Attendance at sewerage overflows resulting from blockages or other faults: median response time for attendance - from the time that the territorial authority receives notification to the time that service personnel reach the site					Progra	amme of work is un	derway to dev	elop calculation met	nodology and comn	nence data collection	on to commence	reporting from ea	rly 2015				
9m	Attendance at sewerage overflows resulting from blockages or other faults: median response time for resolution - from the time that the territorial authority receives notification to the time that service personnel confirm resolution of the blockage or other fault	е				Progra	amme of work is un	derway to deve	elop calculation met	nodology and comn	nence data collectio	on to commence	reporting from ea	rly 2015				
9n	The total number of complaints received by the territorial authority about any of the following: a) sewerage odour b) sewerage system faults c) sewerage system blockages d) the territorial authority's response to issues with its sewerage system expressed per 1000 connections to the territorial authority's sewerage system					Progra	amme of work is un	derway to dev	elop calculation met	nodology and comn	nence data collectio	on to commence	reporting from ea	rly 2015				

Watercare Services Limited

Subject: Chief Executive Report – November 2014

Date: 8 December 2014

1. HEALTH AND SAFETY

On a rolling 12 month basis:

- The lost-time injury frequency rate (LTIFR) was 4.88 against an SOI target of less than or equal to 5 for 12 months.
- Sick leave was 2.07% against the SOI maximum of 2.5%.
- Voluntary staff turnover was 11.15% against the SOI maximum of 12%.
- The total recordable injury frequency rate was 18.30 against a target of less than 30 for 12 months.

2. CUSTOMER SERVICES

November performance against Statement of Intent (SOI) measures was good with all customer services SOI targets being met.

Results for customer service performance metrics for the month were above target with 86.4% of telephone calls answered within 20 seconds. The rolling 12 month result for call answering also exceeded the target, with 82.1 % of calls answered within 20 seconds (target 80%). Calls abandoned this month were 1.4 % against a target of no more than 3%, with the rolling 12 month result being 2.1%.

Similarly, 97.1% of complaints and 99.9% of all correspondence were resolved within 10 working days, against the target of 95%. The result for the month continued to improve the rolling 12 month results to 95% and 99.7% respectively.

Customer satisfaction exceeded the target this month with all metrics exceeding 80% for billing, general and faults enquiry types.

3. INFRASTRUCTURE AND PLANNING

The capital programme continues to progress in line with previous forecasts. Of particular note during the month was the final connection of Franklin area townships to the Waikato pipeline. This leaves some minor remedial work ahead of a proposed open day in the New Year.

Other highlights include the continued successful operation of the newly constructed Digester No. 8 at Mangere and the formal handover of the Puketutu Rehabilitation site. Four out of the six variable speed pump drives for Waikato Water Treatment Plant have now been replaced. Hunua No. 4 continues to programme with major activity in Mangere and Onehunga. Early contractor involvement in the Hunua No.4 extension to Khyber Pass reservoir has progressed with a briefing to the three shortlisted tenderers.

Watercare's engagement with Auckland Council on Special Housing Areas, the Unitary Plan and the Long Term Plan continues, with the priority growth areas for Auckland being supported as required.

A Capital Expenditure Dashboard Report of all capital expenditure projects over \$2 million is shown as Appendix C.

4. OPERATIONS

Rainfall for the month was as follows:

Waitakere Ranges 100% of average
Hunua Ranges 81% of average
Northern Non-metropolitan 88% of average
Southern Non-metropolitan 106% of average

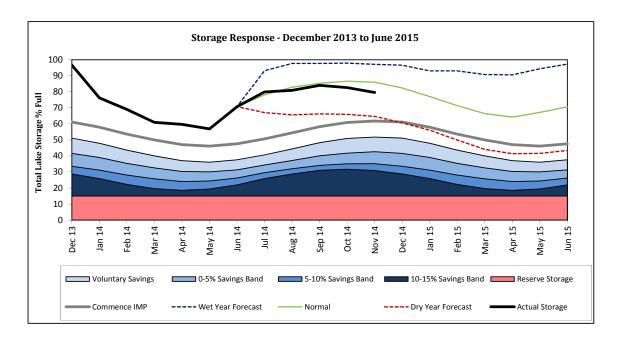
Metropolitan total system storage decreased in November from 82.6% to 79.6%. This is below the average storage for the end of November (90.1%), but is tracking near the budgeted normal storage response and is very close to storage levels at the same time last year.

The equatorial Pacific Ocean has warmed considerably over the past few weeks, and conventional El Nino thresholds have been recently crossed. However, not all atmospheric indicators are yet consistent with El Niño. International guidance indicates that the chances for El Niño developing over the next three months (December 2014 – February 2015) are in the order of 75%.

For December 2014, slightly higher pressures than normal are expected over New Zealand, while lower pressures than normal are forecast to the east of the country. This is expected to produce more frequent southerly-quarter winds than normal. Temperatures are likely to be average while rainfall is likely to be normal for Auckland during this time.

During December 2014 – February 2015, lower pressures than normal are forecast over New-Zealand and an associated weak south-westerly flow anomaly is expected. Temperatures are likely to be near-normal or above normal in all regions including Auckland. Rainfall is forecast to be near-normal during this time, soil moisture levels and rivers flows are forecast to be near or below normal in the north of the North Island.

For the coming tropical cyclone season in the southwest Pacific, New Zealand has slightly elevated risk of having an ex-tropical system coming within 550km of the country. The tropical cyclone outlook indicates this risk will be highest between February and April.



The rolling 12 month average for water network losses continues to be above the SOI target (13%) at 13.58%. The water network losses target has become more stringent as a result of the reduction in the target from 14% for the prior year to 13% for the 2014/15. The increase in the November result (13.58%) when compared to October (13.45%) is directly attributable to transmission losses. Historic data indicates approximately 2% summer to winter variation in measured transmission losses. Analysis attributes this to the flow measurement of treatment plant output. High accuracy flow measurement equipment has been procured and will be utilised during January and February 2015 to calibrate treatment plant flow measurement devices. The urban real loss summer/winter variation profile is very flat which contrasts to the rural profile which has a 5% summer/winter variation. Analysis of several rural areas indicates that real losses from pipelines are relatively small. The large level of losses (circa 25%) are potentially attributable to factors such as unmetered supplies and unauthorised hydrant use. The low level of leakage has been confirmed through initial sampling exercises in rural areas and continues to be an area of focus.

Maintenance Spend

Year to date planned maintenance underspend is primarily due to delayed commencement of major maintenance on the digesters at Mangere Wastewater Treatment Plant. Reactive maintenance carried out on several reactor clarifiers and primary sedimentation tanks has also enabled planned maintenance to be delayed on those plant items. Year end forecast for planned maintenance is in line with budget. Unplanned maintenance is significantly ahead of budget. This is influenced by the factors described above but is primarily due to higher than budgeted job volumes on the northern networks.

5. FINANCE

Financial Performance

	Cur	rent Moi	ıth	Ye	ar to Da	te	I	Full Year			
	Actual	Budget	Var	Actual	Budget	Var	Forecast	Budget	Var		
Figures (\$millions)											
Revenue	40.00	41.45	(1.45)	214.73	201.37	13.35	511.98	499.58	12.40		
Operating Expenses	16.35	17.04	0.70	83.61	85.03	1.42	201.57	201.59	0.03		
Depreciation	16.93	17.53	0.61	85.14	87.04	1.90	208.05	210.44	2.39		
Interest expense	6.02	6.47	0.45	30.73	32.54	1.81	77.57	80.57	3.01		
Total Contribution	0.71	0.41	0.31	15.25	(3.23)	18.48	24.80	6.98	17.82		
Financial instruments revaluation -	5.95	-	(5.95)	45.86	-	(45.86)	45.86	-	(45.86)		
Non-operating costs/(income)	0.79	0.55	(0.24)	3.32	2.69	(0.63)	7.63	7.00	(0.63)		
Operating Surplus / (Deficit) Before Tax	(6.02)	(0.14)	(5.88)	(33.92)	(5.92)	(28.00)	(28.69)	(0.02)	(28.66)		
Deferred Tax - Expense/(Credit)	(1.62)	(0.85)	0.77	(9.45)	(5.64)	3.82	2.06	4.51	2.46		
Net Surplus / (Deficit) After Tax	(4.41)	0.70	(5.11)	(24.47)	(0.29)	(24.18)	(30.74)	(4.54)	(26.21)		
FFO Ratio				3.32	2.80		3.15	2.94			
Operating EBITDAF	23.66	24.41	(0.75)	131.12	116.34	14.78	310.41	297.99	12.42		
EBITDA	16.92	23.86	(6.94)	81.94	113.65	(31.71)	256.93	290.99	(34.06)		
EBIT	(0.00)	6.33	(6.33)	(3.20)	26.61	(29.81)	48.88	80.55	(31.67)		

Month – Total Contribution of \$0.71 m - favourable variance to budget of \$0.31m

Total revenue was unfavourable \$1.45m to budget largely due to \$1.32m unfavourable water and wastewater revenue. IGC revenue was unfavourable by \$0.63m.

Operating expenses were favourable \$0.70m to budget with favourable variances for unplanned maintenance, planned maintenance, chemical costs, professional services and general overheads partially offset by unfavourable variances for net labour and operating costs.

Depreciation was favourable to budget \$0.61m.

Interest expense was \$0.45m favourable to budget.

Year to date - Total Contribution of \$15.25m - favourable variance of \$18.48m

Year to date revenue is \$13.35m favourable to budget primarily due to IGC revenue favourable \$9.71m and vested asset income favourable \$2.59m. Water and wastewater revenue is \$0.35m unfavourable to budget with year to date water volumes 0.84% under budget.

Operating expenses are \$1.42m favourable to budget with favourable variances for net labour, planned maintenance, professional services and general overheads partially offset by unplanned maintenance, energy costs and other asset operating costs.

Depreciation is favourable \$1.90m to budget.

Interest expense is \$1.81m favourable to budget.

Year to date - Net Deficit after Tax of \$24.47m - unfavourable variance of \$24.18m

The unfavourable variance year to date of \$24.18m is due to an unfavourable revaluation of financial instruments of \$45.86m due to a decrease in medium to long term swap rates since June 2014 partially offset by the \$18.48m year to date favourable operating contribution.

Full year Forecast – Operating Contribution of \$23.85m – favourable variance of \$16.87m

Full year revenue is forecast at \$512.0m, favourable by \$12.4m largely due to expected higher than budgeted IGC revenue favourable \$9.7m and vested asset revenue favourable \$2.6m. Water and wastewater revenue forecasts are being held at budgeted levels as we move into the high volume summer months and await the impact of summer weather on water volumes.

Operating expenses are consistent with budget with unfavourable variances for unplanned maintenance, energy costs and other asset operating costs offset by planned maintenance, net labour, professional services and general overheads.

Depreciation costs are expected to be favourable \$2.4m at year end due to forecast lower accelerated depreciation than budgeted.

Interest expensed through the P&L is expected to be \$3.0m lower than budget at year end.

Financial Position

\$million	Actual Oct-14	Actual Nov-14	Monthly Movement	Budget Nov-14	Var from Budget
Non Current Assets	8,340.7	8,349.7	9.0	8,344.4	5.4
Current Assets	73.2	77.3	4.1	70.1	7.2
Total Assets	8,413.8	8,427.0	13.3	8,414.5	12.6
Other Liabilities	206.9	214.5	7.6	166.3	48.2
Deferred Tax Liability	957.4	955.8	(1.7)	956.3	(0.5)
Borrowings - Short Term	388.2	420.9	32.8	393.3	27.6
Borrowings - Long Term	1,097.9	1,077.2	(20.7)	1,130.2	(53.1)
Shareholders Funds	5,763.5	5,758.6	(4.7)	5,768.2	(9.6)
Total Liabilities and Shareholders Funds	8,413.8	8,427.0	13.3	8,414.5	12.6

The major movements in the Statement of Financial Position as at 30 November 2014 compared with 31 October 2014 were the increase in non-current assets (\$9.0m) reflecting capital expenditure net of depreciation in the month, an increase in other liabilities resulting from valuation of derivative financial instruments (\$6.1m) and an increase in debt (\$12.0m).

Compared with budget the material variances were largely in respect of derivative financial instruments (Other liabilities), non-current assets and net debt. Net debt at \$1,498m was \$25.5m beneath budget.

Receivables

Receivables before provision for doubtful debts totalled \$34.2m at November month end compared with \$30.1m at the end of October. The Auckland Council component of total debt was \$0.68m compared with \$0.56m at October. Total 60+ day debt has increased by \$457k during the month due to the clearance of several historical credit balances.

Total receivables – month-on-month comparison

	0-30 days	30-59 days	60 days +	Total	
Net Debt	(previous month in	(previous month in	(previous month in	(previous month in	
	italics)	italics)	italics)	italics)	
Receivables excluding Council	\$28,930,890	\$2,728,672	\$1,818,603	\$33,478,166	
Receivables excluding Council	\$25,257,491	\$2,865,537	\$1,427,482	\$29,550,510	
Auckland Council Group	\$593,481	\$75,232	\$14,818	\$683,530	
Auditaria Courier Group	\$490,533	\$119,101	-\$50,626	\$559,008	
Total receivables	\$29,524,371	\$2,803,904	\$1,833,421	\$34,161,696	
Total receivables	\$25,748,024	\$2,984,638	\$1,376,856	\$30,109,518	

Receivables excluding Auckland Council totalled \$33.5m for November, compared with \$29.6m at October month end. Total 60+ debt has increased by \$391k. The average debt per account increased from \$97 to \$101.

Total receivables – excluding Auckland Council

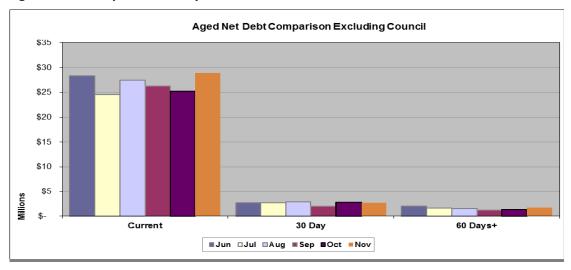
Total Total Tables Challenness							
	0-30 days	30-59 days	60 days +	Total			
	(previous month in	(previous month in	(previous month in	(previous month in			
	italics)	italics)	italics)	italics)			
Net Debt	\$28,930,890	\$2,728,672	\$1,818,603	\$33,478,166			
Net Debt	\$25,257,491	\$2,865,537	\$1,427,482	\$29,550,510			
# of accounts	313,239	33,853	32,729	332,049			
# Of accounts	282,659	39,043	33,458	304,011			
Average Debt	\$92	\$81	\$56	\$101			
Average bebt	\$89	\$73	\$43	\$97			
Percentage	86.4%	8.2%	5.4%	100.0%			
i ercemaye	85.5%	9.7%	4.8%	100.0%			

	Current month	30-59 days	60 days +	Total
Non-Residential Net Debt	(previous month in	(previous month in	(previous month in	(previous month in
	italics)	italics)	italics)	italics)
Total	\$12,084,853	\$1,844,401	\$612,627	\$14,541,881
Total	\$10,864,692	\$1,816,743	\$218,119	\$12,899,555
# of accounts	21,671	3,005	5,732	26,253
# Of accounts	20,012	3,307	5,729	24,739
Average Debt	\$558	\$614	\$107	\$554
Average Debt	\$543	\$549	\$38	\$521
Percentage	83.1%	12.7%	4.2%	100.0%
Percentage	84.2%	14.1%	1.7%	100.0%

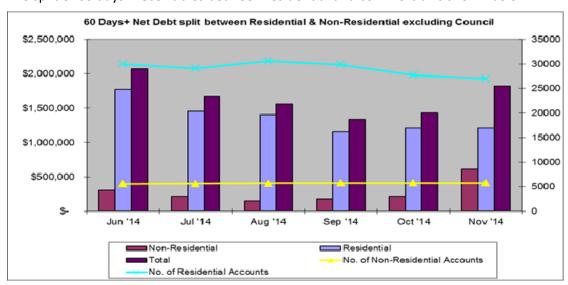
	Current month	30-59 days	60 days +	Total	
Residential Net Debt	(previous month in	(previous month in	(previous month in	(previous month in	
	italics)	italics)	italics)	italics)	
Total	\$16,846,037	\$884,272	\$1,205,976	\$18,936,285	
Total	\$14,392,799	\$1,048,794	\$1,209,363	\$16,650,955	
# of accounts	291,568	30,848	26,997	305,796	
# or accounts	262,647	35,736	27,729	279,272	
Average Debt	\$58	\$29	\$45	\$62	
Average Debt	\$55	\$29	\$44	\$60	
Percentage	89.0%	4.7%	6.4%	100.0%	
Percentage	86.4%	6.3%	7.3%	100.0%	

The change in age of debt (excluding Council) over the last six months is shown below.

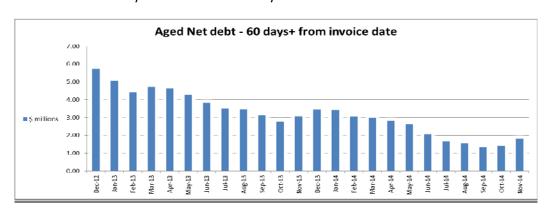
Age of debt comparison - May 2014 to October 2014

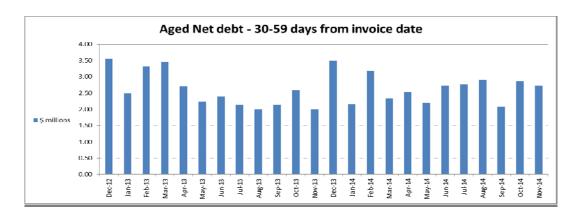


The split of 60 days+ receivables between residential and commercial is shown below:



The trends of 60 days +debt and 30-59 days debt are shown below:





Water Utility Consumer Assistance Trust (WUCAT)

The following tables summarise the results of the Trust:

Nov 2014

WUCAT Summary						
Financial year	Board approved applications	\$ Value				
Jun-12	33	29				
Jun-13	172	196				
Jun-14	123	114				
(YTD) Jun-15	74	71				
Total	402	410				

WUCAT Summary last 3 meetings					
Month	Board approved applications	\$ Value			
Sep-14 Oct-14	16	19			
Oct-14	15	10			
Nov-14	11	13			
Total	42	42			

A total of 402 applicants have successfully completed the budget adviser review process and these applicants have had \$410k of hardship relief approved by the Trust. This has resulted in an actual write-off of \$320k as payment plans have been completed. For various reasons 39 applicants did not fully complete their agreed payment plans and they have foregone \$38k of approved hardship relief. A further 42 applicants continue with their payment arrangements with \$52k of approved hardship write-offs to be granted when they successfully complete their plan. Over the last 3 WUCAT meetings, 42 applicants have successfully completed the budget process and had \$42k of hardship relief approved by the Trust.

Restrictions

During November, 532 reminder notices were sent to customers warning that water restrictions may be actioned if payment was not received and 25 cards were sent to customers warning of possible restriction of their water supply in 48 hours. As a result, 14 new water restrictions were applied during November and four meters were derestricted as a result of payment being received.

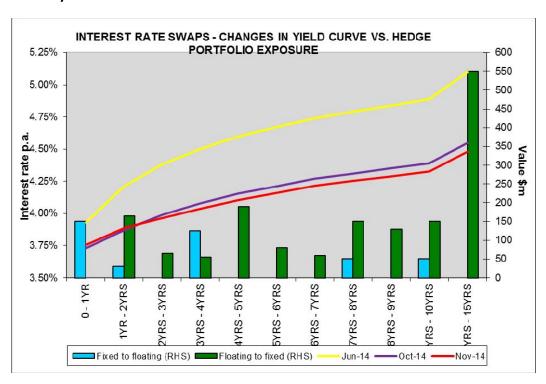
The table below summarises the restrictions carried out by Watercare Services Limited.

	Commercial	Residential	Total
Inherited 1 Nov 2010	0	4	4
Restricted since 1 Nov 2010	40	56	96
Derestricted since 1 Nov 2010	-33	-35	-68
Restrictions in place	7	25	32

The following restrictions remain in place:

- Five residential restrictions remain in place on vacant properties. Communications are ongoing with the customers and if the properties are tenanted in future resolution will be required.
- A further 20 residential restrictions remain in place on occupied properties and communication continues with these customers (includes six Water Pressure properties).
- Seven commercial properties remain restricted at the end of November and communication continues with these customers. One of these commercial properties is currently vacant.

Treasury



Interest Analysis	Cu	rrent Montl	1	Y	ear to date			Full Year	
\$million	Actual	Budget	Var	Actual	Budget	Var	Forecast	Budget	Var
Interest as per Statement of Financial Performance	6.02	6.47	0.45	30.73	32.54	1.81	77.57	80.57	3.00
Capitalised Interest	1.18	1.34	0.16	5.94	6.52	0.58	15.02	15.01	(0.01)
Gross Interest	7.20	7.81	0.61	36.67	39.06	2.39	92.59	95.58	2.99
Less Interest Income	(0.03)	0.00	0.03	0.03	0.00	(0.03)	0.04	-	(0.04)
Net Interest	7.23	7.81	0.57	36.63	39.06	2.43	92.55	95.58	3.03

For the month and year to date net interest was favourable with budget \$0.57m and \$2.43m respectively; largely due to lower debt and interest rates to budget.

Capital Expenditure

Capital expenditure for the month was \$25.4m against a budget of \$27.3m.

Summary Capital Expenditure	Mont	Month November 14		7	ear to Da	te	Full Year		
(\$millions)	Actual	Budget	Var	Actual	Budget	Var	Forecast	Budget	
Infrastructure Wastewater Projects	10.3	11.6	1.3	51.2	56.7	5.5	144.8	141.3	
Infrastructure Water Projects	11.5	9.4	(2.1)	51.9	52.5	0.6	113.2	116.2	
Operations	1.6	3.0	1.4	5.4	12.6	7.2	24.9	32.7	
Maintenance Services	0.0	0.0	0.0	0.2	0.0	(0.2)	0.2	0.0	
Information Services	0.2	0.9	0.7	1.2	4.8	3.6	8.2	12.0	
Other Projects	1.8	2.4	0.6	8.9	12.3	3.4	29.8	27.2	
TOTAL	25.4	27.3	1.9	118.8	138.9	20.1	321.1	329.4	
Includes:									
Water Projects Capitalised Interest	0.7	0.8	0.1	3.6	4.1	0.5	8.2	9.0	
Wastewater Projects Capitalised Interest	0.5	0.6	0.0	2.4	2.5	0.1	6.8	6.0	
Total Capitalised Interest	1.2	1.3	0.2	5.9	6.5	0.6	15.0	15.0	

6. BOARD CORRESPONDENCE

There was no Board correspondence during the month.

7. EXECUTION OF DOCUMENTS

There were three documents executed during November in accordance with the delegated authority provided to the Chief Executive by the Board in relation to deeds, instruments and other documents. These included the registration of one easement, approval to renew an existing telecommunications licence and approval to remove a caveat over a title.

There were three capex approvals totaling \$7.234m signed in accordance with the delegated authority provided to the Chief Executive by the Board in relation to capex approvals below a threshold of \$15m.

Summary of Capital Projects approved by Chief Executive – November 2014					
C-11467A	Extend the Tamaki South East Branch Sewer - Stage 2	\$3,314,000			
C-12425	DTMAN Shoreline Discharge and RC Blower Bus Duct Upgrades	\$470,000			
C-12457	MS Field Service Management Solution	\$3,450,000			

8. COMMUNICATIONS

The closure of the Rainforest Express was reported in the *Western Leader* and on Radio NZ's website: both reports were balanced and accurate, and generated no follow-up coverage. The tone of most responses was disappointment.

Communications provided detailed information to Tramline Society members and former RFE employees. A number of face to face meetings with key stakeholders have been held with further meetings planned. Advance notification to key stakeholders was appreciated, with the team receiving thanks from a number of parties.

The appointment of a new CEO was widely but briefly reported. Other news items of interest included an NZ Engineering News article on women in engineering, which featured two Watercare

staff members, and an *NZ Grower* article on Watercare's application to increase the maximum allowable take from the Waikato River.

All domestic customers will receive an insert explaining water and wastewater charges with their December invoice. An insert informing people about Auckland's water sources, including Waterwise tips for summer, is being prepared for distribution in January. Customers between Green Bay and Mangere are presently receiving the latest *Mangere Matters*, which includes articles on biosolids placement at Puketutu Island and Auckland Council's decision not to review the consent conditions covering the operation of the Mangere plant.

Communication activities in respect of infrastructure projects are continuing with a particular focus on the Hunua 4 construction and Sunnynook wastewater main upgrade, and on initial consultation and public communication regarding preparatory geotechnical investigations for the Central Interceptor.

9. WORKING WITH LOCAL BOARDS

November was an active month for local board interaction. Workshops were held with those local boards interested in more detail on the water and wastewater bylaw. The draft bylaw, approved by the Watercare Board last month, is also being shared with the local boards and feedback is being collated for consideration through the consultation process.

Information on the closure of the Rainforest Express was shared with the Chairs and with members of the Western Boards in advance of the media release. Feedback expressed included disappointment that the line had to be closed but there was an understanding of the public health and safety risks.

Local Board representatives attended two of the treatment plant liaison meetings in Helensville and Mangere. In agreement with Brenda Stelle, Chair of the Rodney Local Board, Watercare will prepare information on Helensville water and wastewater servicing for wider distribution to the local community.

Watercare engineers and project contractors met representatives of Auckland Council Parks and the Maungakiekie Tamaki Local Board at Van Dammes Lagoon to discuss project scope changes associated with the Eastern Interceptor strengthening project and AMETI's redevelopment work. The Local Board, in their capacity as landowners of the park, were very understanding and constructive which helped Watercare to address some challenging changes to the remediation while still maintaining public amenity.

The Upper Harbour Local Board was briefed on the Northern Interceptor Wastewater Project. In the interests of transparency Watercare discussed some of the proposed options with the local board which include the potential for both short and long-term impacts on a local park. Following feedback from the members, Watercare is reworking material on the options assessments and remains committed to working with the local board as the project develops further.

A range of local board interactions occurred over the month with local board Chairs and members. Local issues in Beachlands and Hunua were discussed with Malcolm Bell of the Franklin Local Board. David Moore, manager of the Hunua 4 watermain project maintained liaison with Lydia Sosene over works in Mangere. Watercare also attended Auckland Transports public open days on the proposed Franklin Road upgrades which will involve associated water and wastewater network upgrades. The attached worksheet details these and other interactions with the Local Boards undertaken or planned between October and December 2014.

A full schedule of local board interactions is attached as Appendix D.

10. STATUTORY PLANNING

Auckland Proposed Unitary Plan

Hearings by the Independent Hearing Panel on the Regional Policy Statement (RPS) level of the Proposed Auckland Unitary Plan are underway. Hearings have been held on several topics important to Watercare including Significant Infrastructure and Transport, Mana Whenua, and Natural Resources (including freshwater). The Chief Executive was an expert witness for Council on the significant infrastructure topic in respect of Watercare's water supply and wastewater infrastructure.

Proposed Water Supply and Wastewater Bylaw

As approved by the Watercare Board in November, Watercare has requested that the Council's Regulations and Bylaw Committee recommend to the Governing Body that Watercare be granted approval to commence the special consultative procedures to consult with stakeholders on the proposed Water Supply and Wastewater Bylaw. This matter is on the Regulations and Bylaw Committee agenda for 16 December 2014. Subject to this recommendation, it is anticipated that this matter will go the Governing Body at its December meeting.

Auckland Council Operative Plan Changes

There is currently one plan change of significant interest to Watercare:

• **Kingseat:** Additions to the wording of the plan change to reflect iwi's concerns have now been agreed and will be incorporate in to the plan change. This matter is now not expected to proceed to Environment Court.

There are two additional Plan Changes that have emerged as being of interest to Watercare. These are private plan changes.

• Snells-Algies: There are two small private plan changes in this area seeking to rezone land that is out of Watercare's service area. Watercare cannot provide service to those areas until the wastewater treatment plant resource consent renewal application has been granted by Council and Watercare replaces the ocean outfall pipe. One of these plan changes is scheduled for a hearing in December. Watercare will table a letter confirming the approach to development proposed by the developer.

Maori Engagement

The Kaitiaki Managers held their fourth quarter meeting of the year in November. The agenda included:

- 1. Harbours Scorecard Review of Auckland Council's scorecard report
- 2. Watercare Bylaws Renewal of bylaws enabling various Watercare activities
- 3. Update on Wastewater Network Discharge Consent Update on next steps now that consent is granted
- 4. Wastewater Field Trip Review Review field trip report
- 5. Water Best Practice Seminar Report

The next meeting of the Mana Whenua Kaitiaki Forum is on 12 February 2015. The agenda will include the draft report of the findings of the Mana Whenua Forum tour of wastewater treatment plants in the Waikato and Bay of Plenty.

During November, the 19 Iwi of Tamaki Makuarau were provided with schedule of resource consent applications currently being prepared by Watercare. The intention of to provide Iwi with the opportunity for involvement at an early stage of the planning process so as to enable their input to be considered as part of the options analysis.

Ongoing engagement with Iwi continues in respect of the following particular resource consent projects:

- Waikato Future Take
- Warkworth WTP
- Greenhithe Bridge Watermain Duplication
- Hunua 4 Extension
- Mt Albert Reservoir Upgrade
- Mt Hobson Water Supply Upgrade,
- North Harbour 2 Watermain, Titirangi to Albany
- Army Bay WWTP Outfall Whangaparaoa Peninsula
- Pukekohe WWTP Capacity Upgrade
- Clevedon Future Discharge Options
- Glen Eden Upgrade and Storage Tank, Glen Eden
- Howick Diversion and Pump Station, Pakuranga
- Northern Interceptor, Henderson to Rosedale Wynyard Quarter South Local Reticulation, Auckland Central

11. LONG TERM PLAN 2015-2025

Watercare is continuing to work with Auckland Council on the development of the Long Term Plan (LTP). Feedback on the consultation document was provided during November.

Auckland Council has advised of the following key milestones over the coming months:

18 December 2014	Governing Body adoption of consultation document and draft LTP
23 January – 16 March 2015	Public consultation period
6 March 2015	CCO budget refresh submitted to Council
20 – 22 April 2015	Budget Committee briefings
1 May 2015	Budget Committee engagement with CCO's
25 June 2015	Governing Body adoption of final LTP

12. LETTER OF EXPECTATION AND 2015/18 STATEMENT OF INTENT

The Mayor's Letter of Expectation, which provides guidance for the 2015/18 Statement of Intent (SOI), was received during December.

The draft 2015/18 SOI is now being prepared and will be tabled for approval at the February board meeting. The approved draft 2015/18 SOI is required to be submitted to Auckland Council by 1 March 2015.

A copy of the Letter of Expectation is attached as Appendix E.

13. AUCKLAND HOUSING ACCORD - FIRST YEAR TARGETS

During November, Housing Minister Dr Nick Smith and Mayor Len Brown announced that the first-year target of the Auckland Housing Accord had been exceeded with 11,060 new sections and dwellings achieved for the 12 months ending 30 September 2014, against a target of 9,000.

R Jaduram
CHIEF EXECUTIVE

WATERCARE SERVICES LIMITED

Nov-14

Key Financial Indicators

Financial performance	YTD	Page Ref
Total Revenue		A1
Operating Costs		A1
Interest expense		A1
Depreciation		A1
Net Contribution		A1
Financial position		
Net Borrowings		A5
Cashflow		
Operating cashflow		A2
Investing cashflow		A2
Treasury policy	Complia	nce Page Ref
Committed facilities (liquidity risk)		A6
Fixed interest rate risk		A6
Credit risk		A7
Funding risk		A7, A8
Foreign exchange risk		A8

	Key to Financial performance, Financial position and cashflow measures
	Favourable variance - actual result on or above budget for total revenue, net contribution, operating cash flow and actual result below budget for operating expenses, interest, depreciation, net borrowings and investing cash flow
	Unfavourable variance - actual result below budget for total revenue, net contribution, operating cash flow and actual result above budget for operating expenses, interest, depreciation, net borrowings and investing cash flow
0	Key to Treasury policy compliance

Commentary on unfavourable variances

Non compliance

YTD Investing cashflows are \$2.9m unfavourable to budget due to higher than forecast capital expenditure accruals at 30 June 2014 which were paid in the 2014/15 financial year.

WATERCARE SERVICES LIMITED Management Report

Nov-14

Table of Contents

Section A:	Section A : Management Report										
1	Financial Results										
	Statement of Cash Flows	A2									
	 Statement of Financial Performance by Business Unit 	A3									
	• Statement of Financial Position	A5									
2	Treasury Management										
	 Treasury Risks & Interest Rate Performance 	A6									
	 Counterparty Exposures, Debt Concentration & Covenant Compliance 	A7									
	Foreign Eychange & Commercial Paper Maturity	Δ &									

(\$000's)												
	Current Month Year to Date Full Year					l Year						
NZ \$000s	Actual	Budget	Variance	Result	Actual	Budget	Variance	Result	Forecast	Budget	Variance	Resul
Operating Cash flow:												
Operating Revenue	34,600	36,714	(2,114)	×	196,239	188,351	7,888	1	486,999	482,908	4,091	✓
Operating Costs	(15,098)	(13,630)	(1,468)	×	(76,036)	(79,153)	3,117	1	(202,284)	(201,687)	(597)	. 🗶
Interest Paid	(5,518)	(6,471)	953	✓	(26,606)	(32,536)	5,930	✓	(73,444)	(80,573)		
OPERATING CASH FLOW	13,984	16,614	(2,630)	*	93,597	76,662	16,935	✓	211,270	200,648	10,622	✓
Investing Cash flow:												
Capital Expenditure	(24,713)	(24,360)	(353)	×	(132,092)	(128,607)	(3,485)	*	(325,360)	(314,079)	(11,281)	
Capitalised Interest (CAPI)	(1,179)	(1,335)	156	✓	(5,942)	(6,525)	583	✓	(15,022)	(15,012)	(10)	×
INVESTING CASH FLOW	(25,892)	(25,695)	(197)	×	(138,034)	(135,132)	(2,902)	×	(340,381)	(329,091)	(11,290)	, x
Financing Cash flow:												
Bonds/Term Debt Issued/(Repaid)	-	-	-		-	-	-	✓	(150,000)	(150,000)	-	✓
Short Term Advances/(Repaid)	12,500	9,082	3,418	✓	28,000	28,000	-	1	28,000	-	28,000	✓
Commercial Paper Issued/(Repaid)	3	-	3	1	14,826	14,826	-	1	14,826	29,464	(14,638)	, 🗸
Auckland Council Borrowings/(Repaid)	(294)	(0)	(294)	×	1,661	15,644	(13,983)	*	236,335	248,978	(12,643)	· 🗸
FINANCING CASH FLOW	12,209	9,082	3,127	1	44,487	58,470	(13,983)	1	129,161	128,442	719	1
Net Increase (Decrease) in Cash and Cash Equivalents	301		301	1	50		50	1	50	(0)	50	~
Opening Cash Balance/(Overdraft)	(154)	-	(154)	*	97	-	97	✓	97	-	97	✓
Ending Cash Balance/(Overdraft)	147	-	147	*	147	-	147	/	147	(0)	147	✓


Key: Financial performance result

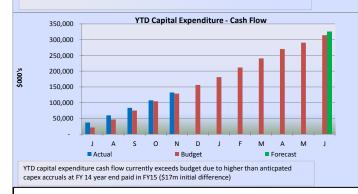
✓ Favourable variance - actual/forecast income above budget or actual/forecast expenditure below budget

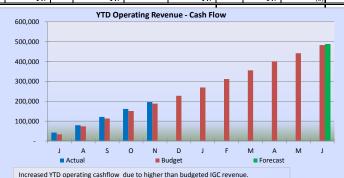
Unfavourable variance - actual income/forecast below budget or actual expenditure/forecast above budget

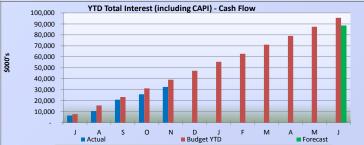
Reconciliation Operating Cashflow (\$000's)												
	Current	Month	Year	to Date	Full Year							
	Actual	Budget	Actual	Budget	Forecast	Budget						
Net Surplus (Deficit) After Tax	(4,408)	704	(24,470)	(287)	(30,743)	(4,536)						
Add back non cash items:												
Depreciation and amortisation	16,926	17,531	85,137	87,036	208,050	210,440						
Financial instruments revaluation	5,949	-	45,858	-	45,858	-						
Vested assets revenue	(1,640)	(1,383)	(9,509)	(6,917)	(18,706)	(16,600)						
Other non-operating exp/(inc)	786	548	3,319	2,693	7,626	7,000						
Income Tax Expense/(Benefit)	(1,615)	(845)	(9,455)	(5,637)	2,056	4,512						
Movements in Working Capital	(2,014)	60	2,717	(226)	(2,872)	(167)						
OPERATING CASH FLOW	13,984	16,614	93,597	76,662	211,270	200,648						



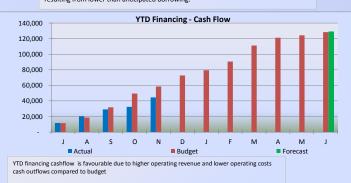








YTD savings in interest cost payments is due to lower than budgeted interest payments resulting from lower than anticipated borrowing.



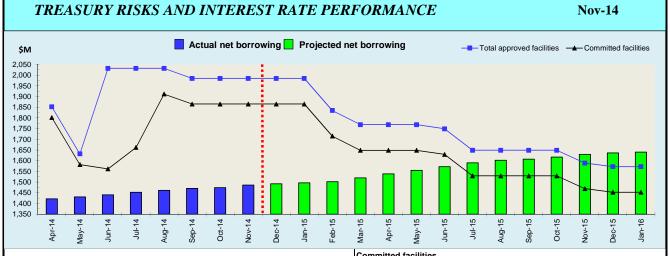
Page A2

WATERCARE SERVICES LIMITED STATEMENT OF FINANCIAL PERFORMANCE BY BUSINESS UNIT

Nov-14 (\$000's)

	01111	LIVILITY.	I OF FIF	11111011	IE I EIG	0111111	11102	JI DUS.	II (ESS)	01111								(φυσυ s)
			Current !	Month			Year to Date					Full Year						
		Actual			Budget			Actual			Budget		Forecast Budget					
	Water	Wastewater	Total	Water	Wastewater	Total	Water	Wastewater	Total	Water	Wastewater	Total	Water	Wastewater	Total	Water	Wastewater	Total
Wastewater Revenue	-	23,327	23,327	-	24,280	24,280	-	118,174	118,174	-	118,177	118,177	-	289,012	289,012	-	289,578	289,57
Water Revenue	11,212	-	11,212	11,585	-	11,585	55,296	-	55,296	55,345	-	55,345	136,726	-	136,726	137,059	-	137,05
Laboratory Revenue	145	307	452	175	371	546	733	1,550	2,284	794	1,678	2,473	1,864	3,940	5,804	1,960	4,141	6,10
Infrastructure Growth Charge Revenue	1,591	682	2,273	2,030	870	2,900	16,950	7,264	24,214	10,150	4,350	14,500	30,670	13,144	43,814	23,870	10,230	34,10
Other Revenue	765	1,976	2,741	558	1,580	2,139	5,480	9,278	14,758	2,899	7,979	10,879	11,683	24,940	36,623	9,104	23,640	32,74
Total Revenue	13,713	26,291	40,004	14,349	27,101	41,450	78,459	136,267	214,725	69,188	132,185	201,374	180,943	331,036	511,979	171,993	327,588	499,58
Labour	2,194	3,647	5,841	2,230	3,755	5,985	10,824	17,924	28,747	11,046	18,671	29,718	26,573	44,229	70,802	26,767	44,855	71,62
Contract Labour	125	264	389	121	263	384	676	1,427	2,103	748	1,608	2,356	1,225	2,638	3,863	1,370	2,971	4,34
Oncosts	111	187	298	112	191	303	472	793	1,265	556	950	1,506	1,199	2,024	3,223	1,363	2,312	3,67
Labour Recoveries	(907)	(1,676)	(2,584)	(1,081)	(1,926)	(3,007)	(5,279)	(9,414)	(14,692)	(5,379)	(9,584)	(14,963)	(12,673)	(22,592)	(35,265)	(12,793)	(22,985)	(35,77
Net Labour	1,523	2,422	3,944	1,382	2,283	3,665	6,693	10,730	17,423	6,971	11,645	18,616	16,325	26,299	42,624	16,708	27,152	43,86
Materials & Cost of Sales	57	121	178	54	115	170	306	641	948	275	584	859	695	1,466	2,162	665	1,409	2,07
Planned Maintenance	442	897	1,339	584	1.035	1,620	2,341	3,558	5,898	2,675	4,708	7,383	5,271	10,498	15,770	5,566	10.710	16,27
Unplanned Maintenance	716	1,377	2,093	1,206	1,278	2,484	6,562	7,319	13,880	5,852	6,681	12,532	16,119	16,156	32,275	15,410	15,696	31,10
Asset Operating Costs - Chemicals	297	583	880	388	635	1,023	1,627	2,728	4,356	1,462	2,995	4,456	4,124	7,002	11,126	3,958	7,141	11,09
Asset Operating Costs - Energy	285	847	1,132	370	859	1,230	2,155	5.164	7,319	1,789	4,993	6.782	5,162	12,605	17,766	4,798	12,345	17,14
Operating Costs - Other	1,236	2,324	3,560	1,390	2,003	3,393	6,657	10,542	17.198	6,769	9,710	16,479	15,247	23,729	38,976	16,180	22,473	38.65
Depreciation and Amortisation	7,122	9,805	16,926	7,469	10,063	17,531	36,129	49,009	85,137	39,515	47,521	87,036	88,943	119,107	208,050	91,429	119,011	210,44
Total Asset Operating Costs	10,098	15,833	25,930	11,407	15,874	27,281	55,471	78,318	133,790	58,061	76,607	134,669	134,866	189,096	323,962	137,340	187,374	324,71
Communications	77	139	217	47	84	131	267	464	731	253	450	703	620	1,091	1,711	587	1.037	1,62
Professional Services	405	450	855	435	554	989	1,861	2,666	4,527	2,262	3,183	5,444	4,874	6,965	11,839	5,079	7,070	12,14
Interest	423	5,597	6,020	301	6,170	6,471	900	29,827	30,727	745	31,791	32,536	5,288	72,278	77,565	4,663	75,910	80,57
General Overheads	635	1,513	2,148	841	1,497	2,338	3,895	7,434	11,329	4,215	7,562	11,777	9,632	17,686	27,318	9,904	17,706	27,61
Overheads	1,540	7,700	9,240	1,624	8,305	9,929	6,924	40,390	47,314	7,475	42,986	50,461	20,414	98,020	118,434	20,233	101,723	121,95
Total Expenses	13,217	26,075	39,292	14,467	26,577	41,044	69,394	130,080	199,473	72,783	131,822	204,605	172,300	314,881	487,181	174,946	317,659	492,60
Total Contribution/(Loss)	496	216	712	(119)	524	406	9,065	6,187	15,252	(3,594)	364	(3,232)	8,643	16,154	24,798	(2,953)	9,929	6,9
																		Page A3

		WATERCARE SERVICES LI	MITED					Nov-14
	SI	TATEMENT OF FINANCIAL	POSITIO!	N				(\$000's)
June 2014	14 October November June							
Actual	Actual		Actual	Budget	Variance	Forecast	Budget	Variance
		Non-Current Assets						
7,988,872	8,131,350	Property, Plant and Equipment	8,149,223	8,126,294	22,929	8,276,205	8,425,067	(148,862)
456,588 (210,329)	403,794 (273,693)	Construction/Work-in-progress	410,520 (289,078)	444,446 (302,155)	(33,926) 13,077	439,573 (36,945)	462,776 (49,978)	(23,203) 13,033
8,235,131	8,261,451	Provision for Depreciation Total Property, Plant and Equipment	8,270,665	8,268,585	2,080	8,678,833	8,837,865	(159,032)
39,784	44,103	Intangible Assets	43,674	41,836	1,838	46,501	44,837	1,664
24,208	24,041	Prepaid Expenses	24,004	24,073	(69)	23,745	23,815	(70)
3,459	4,098	Inventories	4,175	4,211	(36)	4,175	4,211	(36)
5,698 8,308,280	6,984 8,340,677	Derivative Financial Instruments Total Non-Current Assets	7,206 8,349,724	5,664 8,344,369	1,542 5,355	7,206 8,760,460	5,664 8,916,392	1,542 (155,932)
0,300,200	0,540,077	Current Assets	0,547,724	0,544,507	3,333	0,700,400	0,710,372	(155,752)
97	-	Cash and Cash Equivalents	147	-	147	-	-	-
48,187	41,305	Trade and Other Receivables	46,471	43,140	3,331	44,062	42,760	1,302
19,452	23,698	Unbilled Revenue Accrual	22,852	19,628	3,224	22,072	18,459	3,613
4,146	3,634	Prepaid Expenses	3,081	2,548	533	1,732	698	1,035
4,500	4,016	Inventories	4,328	3,684	644	4,328	3,684	644
556	515	Derivative Financial Instruments Total Current Assets	421	1,084	(663)	421	1,085	(664)
76,938	73,168	Total Current Assets	77,300	70,084	7,216	72,615	66,686	5,929
8,385,218	8,413,845	Total Assets	8,427,024	8,414,453	12,571	8,833,075	8,983,078	(150,002)
		Non-Current Liabilities						
30,000	30,000	Bonds (18/05/16)	30,000	30,000	-	30,000	30,000	-
75,000	75,000	Bonds (26/10/18)	75,000	75,000	-	75,000	75,000	-
50,931	50,848	Bonds (26/10/18)	50,822	50,847	(25)	50,822	50,667	155
150,000	150,000	Term Loan (13/10/16)	150,000	150,000	-	150,000	150,000	-
5,000 722,339	20,500 771,543	Bank Revolving Credit Facility Auckland Council Loan	771,344	- 824,398	(53,054)	1,005,731	1,044,518	(38,787)
1,033,270	1,097,891	Total debt non-current	1,077,166	1,130,245	(53,079)	1,311,553	1,350,185	(38,632)
13,120	12,919	Other Accrued Expenses	12,821	12,826	(5)	12,821	-	12,821
1,201	1,180	Provision for Staff Benefits	1,180	1,017	163	1,019	13,255	(12,236)
63,490	104,759	Derivative Financial Instruments	110,841	62,576	48,265	110,841	62,576	48,265
965,231	957,391	Deferred Tax Liability	955,776	956,315	(539)	1,056,018	1,085,179	(29,162)
2,076,312	2,174,140	Total Non-Current Liabilities Current Liabilities	2,157,784	2,162,979	(5,195)	2,492,251	2,511,195	(18,944)
133,811	148,634	Commercial Paper	148,637	119,036	29,601	148,637	119,036	29,601
250	250	Bonds (26/10/18)	257	231	26	257	264	(7)
150,000	150,000	Bonds (16/02/15)	150,000	150,000	-	-	-	-
-	-	Bank Revolving Credit facility	33,000	35,000	(2,000)	33,000	35,000	(2,000)
136,396	89,146	Auckland Council Loan	89,050	89,050	-	89,050	89,050	-
420,457	388,184	Total debt current	420,944	393,317	27,627	270,944	243,350	27,594
28,281	21,314	Trade and Other Payables	21,442	31,655	(10,213)	22,169	31,323	(9,154)
12,681	13,755	Interest Accrued	15,937	14,798	1,139	15,937	13,805	2,132
56,920	45,604	Other Accrued Expenses	44,774	37,170	7,604	44,354	55,121	(10,768)
6,382 928	6,339	Provision for Staff Benefits Other Provisions	6,466	4,950	1,516	5,850	5,483	367
150	1,016 35	Derivative Financial Instruments	1,013 29	1,152 194	(139) (165)	1,013 29	1,152 194	(139) (165)
525,799	476,247	Total Current Liabilities	510,605	483,237	27,369	360,296	350,429	9,868
020,77		Equity	210,003	100,201	21,337	300,270	330,127	,,,,,,,,
260,693	260,693	Authorised & Issued Capital	260,693	260,693	_	260,693	260,693	_
3,779,111	3,779,111	Capital Contribution Reserve	3,779,111	3,779,111	-	3,779,111	3,779,111	-
1,666,754	1,666,195	Revaluation Reserve	1,666,312	1,641,392	24,920	1,894,476		(104,380)
84,968	77,553	Retained Earnings	76,989	87,330	(10,341)	76,989	87,330	(10,341)
(8,419)	(20,094)	Current Year Earnings after Tax	(24,470)	(288)	(24,182)	(30,742)	(4,536)	(26,206)
5,783,107	5,763,458	Total Shareholders' Funds	5,758,635	5,768,238	(9,603)	5,980,527	6,121,454	(140,926)
8,385,218	8,413,845	Total Shareholders' Funds and Liabilities	8,427,024	8,414,453	12,571	8,833,075	8,983,078	(150,002)
							Page A5	Page A5



Interest rates												
	Actual	Benchmark	Year end									
	YTD	YTD	forecast									
Weighted averages (excl. fees and margins)	×	4.98%	4.86%	5.00%								
Weighted averages (incl. fees and margins)		6.28%	N/A	6.21%								

Committee racinges
- Westpac Term Loan

- Westpac Term Loan facility	\$150 million
- ANZ CP Standby facility	\$100 million
- BNZ CP Standby facility	\$100 million
- Westpac Revolving Credit facility	\$60 million
- Medium term notes	\$305 million
- Auckland Council	\$1 150 million

- Auckianu Councii
Total committed facilities as at 30 Novem

\$1,865 million

Additional approved facilities

Approved new funding from Auckland Council \$70 million Approved CP issuance, over and above CP Standby facility

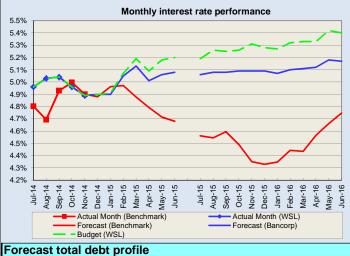
\$50 million

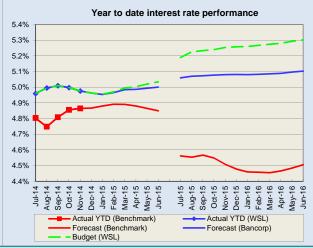
Page A6

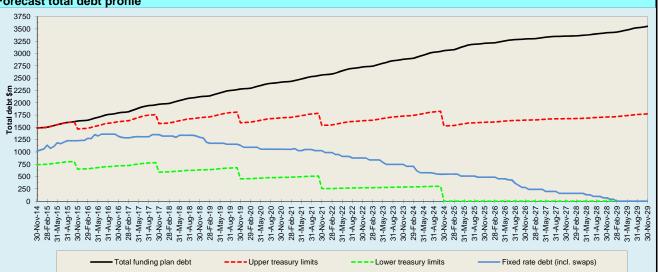
Total approved facilities as at 30 November

\$1,985 million

Debt (\$m)			
	Actual	Budget	Variance
Short-term borrowings	420.9	393.3	27.6
Long-term borrowings	1,077.2	1,130.2	(53.0)
Total gross debt	1,498.1	1,523.5	(25.4)
Less cash & deposits	0.1	-	(0.1)
Total net borrowing	1,498.0	1,523.5	(25.5)







COUNTERPARTY EXPOSURES, DEBT CONCENTRATION & COVENANT COMPLIANCE

Nov-14

Counterparty exposures	S&P credit rating Short / long term	Face value \$000	Credit exposures \$000	Limit \$000	Lin OK / ex	
Obligations of registered banks		ψοσο	φοσο	φυσυ		
ANZ Bank	A1+ / AA-	660,903	4,382	100,000	Limit OK	✓
Bank of New Zealand	A1+ / AA-	711,536	17,407	100,000	Limit OK	✓
ASB Institutional	A1+ / AA-	115,000	3,274	100,000	Limit OK	✓
Westpac Institutional Bank	A1+ / AA-	516,190	2,587	100,000	Limit OK	✓
		2,003,629	27,650	N/A		

Note: Credit exposures are the aggregate of direct exposures, 10% of the 'face' value of forward foreign exchange contracts, 15% of the 'face' value of electricity hedging contracts, and the sum of the MTM value of interest rate derivative contracts plus a 3% 'risk' factor (if this produces a positive value).

Debt concentration	\$000

Committed debt facilities	Maturity	0-12 months	12-24 months	24-36 months	36-48 months	48-60 months	> 60 months	Total
ANZ CP Standby facility	1/07/15	100,000						100,000
Westpac Revolving Credit facility	30/11/15	60,000						60,000
Westpac Term Loan facility	13/10/16		150,000					150,000
BNZ CP Standby facility	1/07/17			100,000				100,000
Medium-term notes	Various	150,000	30,000		125,000			305,000
Auckland Council	Various	85,747	41,692	54,668	78,368	82,243	807,243	1,149,961
Total committed debt facilities		395,747	221,692	154,668	203,368	82,243	807,243	1,864,961
Approved new funding from Auckland Council							69,716	69,716
Approved CP issuance, over and above CP Standby							50,000	50,000
Total committed and approved debt facilities		395,747	221,692	154,668	203,368	82,243	926,959	1,984,677
Treasury policy - total committed debt facilities		<= 500,000	<= 500,000	<= 500,000	<= 500,000	<= 500,000		
Treasury policy compliance		✓	✓	✓	✓	✓		
Drawn bank facilities	Maturity	0-6 months	6-12 months	12-18 months	18-24 months	24-30 months	> 30 months	Total
ANZ CP Standby facility (\$100m)	1/07/15							0
Westpac Revolving Credit facility (\$60m)	30/11/15		33,000					33,000
Westpac Term Loan facility (\$150m)	13/10/16				150,000			150,000
BNZ CP Standby facility (\$100m)	1/07/17							0
		0	33,000	0	150,000	0	0	183,000
Treasury policy for bank facilities		<= 250,000	<= 250,000	<= 250,000	<= 250,000	<= 250,000	<= 250,000	
Treasury policy compliance		√	√	√	√	✓ ′	√	
Other facilities								
BNZ overdraft	On demand	2,000						2,000
		2,000	0	0	0	0	0	2,000
Counterparty exposure in relation to borrowing facilit	ies	Westpac	BNZ	ANZ				
Counterparty exposure in relation to borrowing racing								
		150,000						
Term loan facility		150,000 60.000						
Term loan facility Revolving credit facility		150,000 60,000	100,000	100,000				
Term loan facility		· · · · · · · · · · · · · · · · · · ·	100,000 100,000	100,000 100,000				
Term loan facility Revolving credit facility		60,000						

Compliance with financial covenants and ratios under the Negative Pledge Deed and Guarantee Facility Deed

Covenant / ratio	Benchmark/target measure	Outcome	Compliance
Security interests / total tangible assets - maximum	5%	0.00%	✓
Total liabilities / total tangible assets - maximum	60%	31.83%	✓
Total liabilities (including contingent) / total tangible assets - maximum	65%	31.84%	✓
Shareholders funds - minimum (\$000)	500,000	5,758,635	✓
EBITDA: funding costs ratio - minimum	1.75	3.96	✓
Funds from operations: interest cover ratio - minimum	2.00	3.32	✓
Total tangible assets of borrowing group / total tangible assets - minimum	90%	100.00%	✓
Loans, guarantees etc to related companies / total tangible assets - maximum	5%	0.00%	✓
External debt maturing in less than 5 years - minimum	50%	100.00%	✓
			Doo

FOREIGN EXCHANGE, COMMERCIAL PAPER & ELECTRICITY HEDGING

Nov-14

Foreign currency exposures (NZ\$000)			
including hedging for chemical purchases	USD	AUD	Total
Total exposure to be hedged	3,255	232	3,487
Foreign exchange hedging	3,255	232	3,487
Percentage cover	100%	100%	100%
Treasury policy	100%	100%	100%
Treasury policy compliance	✓	✓	✓

Hedging for chemical purchases (US\$000)	Dec-14	Mar-15	Jun-15	Sep-15	Total
Chemicals forward foreign exchange hedging	750	250	500	250	1,750
Treasury policy					<= 5,000
Treasury policy compliance					✓

Commercial paper maturities

Issue #	\$000	вквм	Interest rate	Bid cover (x)	Term (days)	Maturity date		60 T	CP maturities
272 273 274	50,000 50,000 50,000	3.680% 3.700% 3.670%	3.790% 3.807% 3.776%	1.98 1.92 2.42	91 82 92	22-Dec-14 20-Jan-15 25-Feb-15	æ \$	50 - 40 - 30 - 20 - 10 -	Dec-14 Jan-15 Feb-15 Mar-15 Apr-15 May-15
	150,000		3.791%						Doo 11 dan 10 1 db 10 Mai 10 7,pi 10 May 10

Note: BKBM is the banks' mid-rate for bank bills of a similar term on the CP issue date.

	Dec-14	Jan-15	Feb-15	Mar-15	Apr-15	May-15	Beyond May-15	Total
Outstanding CP	50,000	50,000	50,000	0	0	0	0	150,000
Uncommitted short-term debt								0
	50,000	50,000	50,000	0	0	0	0	150,000

Treasury policy for maximum amount of CP outstanding

Treasury policy compliance

<= 250,000

Undrawn committed standby facilities	1 month	1-2 months	2-3 months	3-4 months	4-5 months	5-6 months	6-7 months	> 7 months
Undrawn committed standby facility - CP facility	200,000	200,000	200,000	200,000	200,000	200,000	200,000	200,000
50% of CP and other short-term debt repayable within 60 days	50,000	50,000	25,000	0	0			
Treasury policy: Undrawn standby facilities >= 50% of outstanding CP and other uncommitted short-term debt repayable within 60 days								
Treasury policy compliance	✓	✓	✓	✓	✓	✓		

Electricity hedging (NZ\$000)	0-6 months	6-12 months	12-18 months	18-24 months	24-30 months	30-36 months	36-42 months	42-48 months
Contract maturity								
Contract length								ļ

Total value of outstanding contracts

0

Treasury policy for maximum value of oustanding contracts

<= 10,000

Treasury policy compliance

Page A8

WATERCARE SERVICES LIMITED

Management Report

Nov-14

Table of Contents

Section B Page

1 Results by Area (non-financial)

Drinking Water
 Wastewater Treatment - Mangere
 Wastewater Treatment - Rosedale
 Managed Assets
 Cost Minimisation
 Removed - replaced by scorecard
 Removed - replaced by scorecard

2 Statistics

Monthly Statistics Update
 B9

Networks Statistics
 Customer Services Statistics
 Performance Against Statement of Intent Measures
 Removed - replaced by scorecard
 Removed - replaced by scorecard
 Removed - replaced by scorecard

Public Perception

Confidential

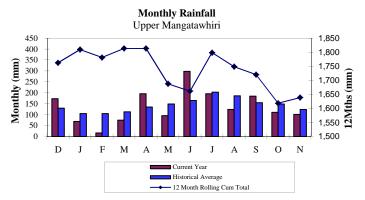
WATERCARE SERVICES LIMITED

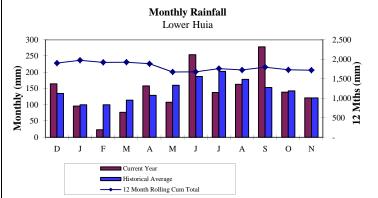
Monthly Statistics Update

Management Report

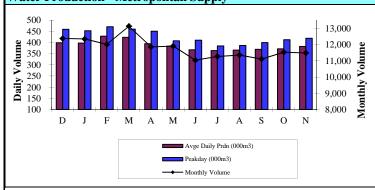
Rainfall

Rainfall	Current Month	12 Mth Cumulative Rolling	Rainfall	Current Month	12 Mth Cumulative Rolling
Actual - Upper Mangatawhiri	101 mm	1639 mm	Actual - Lower Huia	121 mm	1720 mm



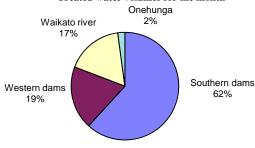


Water Production - Metropolitan Supply



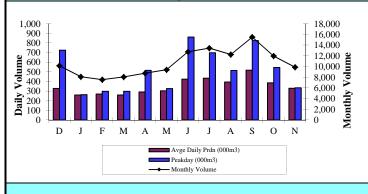
	Current Month	12 Month Rolling Ave
Monthly Volume (000m ³)	11,488	11,788
Average Daily Production	383	388
Peak Day	419	426

Treated water volumes for the month



Treated water volumes (000m ³)	Current Month		Year to Date	
Southern dams	7,098	62%	33,888	60%
Western dams	2,183	19%	12,009	21%
Waikato river	1,956	17%	8,857	16%
Onehunga aquifer	250	2%	2,011	4%
Total	11,488	100%	56,765	100%

Wastewater Treatment - Metropolitan Treatment



	Current Month	12 Month Cumulative Ave
Monthly Volume (000m ³)	9,891	10,649
Average Daily Production	330	350
Peak Day Mangere	335	518

Page B9

Goal Seven: Public Pe	Outlet/Publication	Headline	Opening text Hit sentence	Positive	Neutral	Negative
1/11/2014	Ponsonby News	Franklin Road Upgrade	Last month behemoths moved into Franklin Road to dig up sections of the downhill lefthand footpath and plonk unsightly patches of tarmac on the surface as necessary maintenance work in preparation for the Christmas (Scholes in order to minimise disruption and deliver an integrated works in order to minimise disruption and deliver an integrated works opporarmen.	major	Neutrai ✓	Negative
1/11/2014	NZ Grower		Pukekohe and Pukekawa vegetable growers are being warned that access to water used to irrigate their crops may be severely restricted after 2030 if an Auckland Council application to increase its present take is granted. A Waikato Regional Council spokesman said Watercare's application had been received but was not able to be processed and present. It could not say when processing of the application would start and also couldn't say yet		✓	
1/11/2014	Channel Magazine	Recent property revaluations and the Long Term Plan	I've been around local government for over 16 years - first as Mayor of the One of the big issues to be resolved will be the level of the Uniform Anni flormer North Shore City and now as a Ward Councilior. After all this time idenerated Charge (UACC) that Auckland Council charges. Under the Loc Council, the recent revaluations present one of the greatest local government flating Act, Councils are able to charge up to 30% of the ra government differents at that have encountered. These new CV fligures will fixed fee (that does not include the charges for water and waste water w cause much heated discussion between Councillors as we look towards the mow separately billed directly by Watercare).	il tes as a hich is	✓	
1/11/2014	New Zealand Engineering New	sEngineering yields to family needs	When engineers Nicky Smith, Sarah Sinclair and Simonne Etididge got up Operating in a totally different environment are Watercare's Wastewater to talk about balancing engineering and raising indifferent at the University elegineers, Maire Lenihan and Head Works managin and mum of three, Subarging gender balance and warned employers to start thinking about family-friendly policies If a work of the CVD's female engineers overall. 1f of early stages I had to work so hard-more so than anyone, so that when challenged, I could justify my himinion," says Marinia. She has no plus and the properties of the Stages I had to work so hard-more so than anyone, so that when challenged, I could justify my himinion," says Marinia, She has no plus at a family yet and wonders if she did so, how she would be able to w fulltime and responsibility sign of fin \$1 million anding decisions in a less than full-time hours. Ms Naylor agrees it's tough, saying this is why husband decided to be a stay-al-home dad and soph their in a promise.	d now und in the country of the coun		
1/11/2014	Onehunga Community News	MHRS review questions state of Manukau	A review submitted to Auckland Council assessing the results of testing carried out on the Manukau Harbour before and after the upgrade of the "Based on a review of the Harbour Water Quality Monitoring Report MH Mangere Wastewater Treatment Plant disputes many of the conclusions drawn from Watercare monitoring reports, regarding the state of the	RS		✓
5/11/2014	Yahoo.com	New Watercare CEO announced	Manukau Harbour cost uporade. The Board of Watercare Services Ltd is pleased to announce the appointment of Raveen Jaduram as new CEO, effective immediately, Mr Jaduram's appointment follows a rational and international recruitment search. Mr Jaduram has been acting CEO since January when the previo. CEO, the late Mark Ford, went on long-term sick leave. Mr Jaduram has been involved in the management of water and wastewater for 24 years -		√	
5/11/2014	Guide2.co.nz	New Watercare CEO announced	water management is his passion. The Board of Watercare Services Ltd is pleased to announce the appointment of Raveen Jaduram as new CEO, effective immediately. Mr Jaduram's appointment follows a national and international recruitment search. Mr Jaduram has been acting CEO since January when the previou. CEO, the late Mark Ford, went on long-term sick leave. Mr Jaduram has been involved in the management of water and wastewater for 24 years -		✓	
5/11/2014	Scoop.co.nz	New Watercare CEO announced	water management is bits passion. The Board of Watercare Services Ltd is pleased to announce the appointment of Raveen Jaduram as new CEC, effective immediately. Mr Jaduram's appointment follows a national and international recruitment search. Mr Jaduram has been acting CEO since January when the previol CEC, the late Mark Ford, went on long-term sick leave. Mr Jaduram has been involved in the management of water and wastewater for 24 years—water management is bits nassion.		~	
5/11/2014	Voxy.co.nz	New Watercare CEO announced	The Board of Watercare Services Ltd is pleased to announce the appointment of Rawen Jaduram as new ECB, effective immediately. Mr Jaduram's appointment follows a national and international recruitment search. Mr Jaduram has been acting ECB since January when the previou CEC, the late Mark Ford, went on long-term sick leave. Mr Jaduram has been action of water and wastewater for 24 years -		✓	
5/11/2014	Stuff.co.nz	Auckland Council votes to hike rates	next 10 years but how much extra householders will pay is not yet certain. Controlled Organisation's such as Watercare and Auckland Transport, w Auckland Council voted 16-7 in favour of the overall rise today. It will be set expected to hit \$11 billion by 2025. Jour for oublic consultation in January	ould be	✓	
5/11/2014	Manawatu Standard	Auckland Council votes to hike rates	AuxHand's overall rates bill is set to rise by 3.5 per cent every year for the It means the net debt of the council group, which includes the city's Counter 10 years but how much extra householders will pay is not yet certain. Controlled Cragnisation's such as Watercare and AuxHand Transport, w AuxHand Council voted 16-7 in favour of the overall rise today. It will be set expected to thit \$11 billion by 2025.	ould be	✓	
5/11/2014	Taranaki Daily News	Auckland Council votes to hike rates	next 10 years but how much extra householders will pay is not yet certain. Controlled Organisation's such as Watercare and Auckland Transport, w Auckland Council voted 16-7 in favour of the overall rise today. It will be set expected to hit \$11 billion by 2025. Jour 10 or outbillic consultation in January	ould be	✓	
5/11/2014	Dominion Post Southland Times	to hike rates	Auckland's overall rates bill is set to rise by 3.5 per cent every year for the t means the net debt of the council group, which includes the city's Councert 10 years but how much extra householders will pay is not yet certain. Controlled Organisation's such as Watercare and Auckland Transport, w Auckland Council voted 16-7 in flavour of the overall rise today. It will be seexpected to hit \$11 billion by 2025. out for public consultation in January Auckland's overall rates bill is set to rise by 3.5 per cent every year for the t means the net debt of the council group, which includes the city's Cou	ould be	√	
5/11/2014	East and Bays Courier	to hike rates	Auckland's overall rates bill is set to rise by 3.5 per cent every year for the t means the net debt of the council group, which includes the city's Councer 10 years but how much extra householders will pay is not yet certain. Controlled Organisation's such as Watercare and Auckland Transport, which was the service of the council yout of 16-7 in favour of the overall rise today. It will be selevated to hit \$11 billion by 2025. Noah, Isla and Reby Chenery check out the machinery at the Watercare		√	
	·		open day held at Madills Farm on October 18. Hundreds of locals turned up to see the progress on Kohimarama's wastewater storage tanl	✓		
6/11/2014	Radio New Zealand News (online) Waikato Times	Watercare cuts top salary for new CEO Watercare confirms	Auckland's water company has cut hundreds of thousands of dollars from the salary of its chief executive. The council-owned company appointed acting-CEO Raveen Jaduram into the role, following the retirement on hea grounds of lone-serving Mark Ford: in Saptember The new chief executive of Auckland's water supply company Watercare		✓	
6/11/2014	waikato fillies	acting CEO as new chie	Will be its former chief operating officer Raveen Jaduram. Since January Jaduram had been acting CEO after his predecessor, the late Mark Ford, weet on Inon-term sick leave		✓	
6/11/2014	New Zealand Herald	\$590K salary	Auckland Watercare Service's new chief executive Raveen Jaduram could earn up to \$590,000 a year, making him the third liphest paid of the council's bosses. Mr Jaduram's appointment was confirmed yesterday by Watercare board chairman David Clarke. He said Mr Jaduram had shown extraordinary ability in taking over the reins when previous chief Mark Ford went on long term sick leave. A Herald survey last month found Auckland Transport chief executive David Warburton was highest paid on a salary of \$640,000 and Auckland Council chief executive Stephen Towh		✓	
6/11/2014, 9:02am and 10:02am			standad this way on \$20,000. The Auckland Council's Watercare has reduced the salary of its new chief executive, Raveen Jadurarr		✓	
7/11/2014, 6:52am	3 News		Since 2009 over a million litres of rubbish has been cleared from New Zaeland, and a new at nitiation well encourage people to vite for which beach will receive a \$40,000 clean up. Artist Meghan Galetzs asys the Phoenix Love Art nitiative involves Sustainable Coastline's Sam Judd says that the amount rubbish taken of New Zealand beach is close to how many litres of conce is in the Sky Tower. Judd thinks that people do not realise dropping litter in drains on roads means that it will eventually end up in the ocean. He note that the Watercare Harbour Clean-Up Trust has claimed the rate of accumulation on Rangitoto Island is declining.	✓		
7/11/2014 7/11/2014	East and Bays Courier	Len Brown backtracks on rates rise Len Brown backtracks	Auckland's overall rates bill is set to rise by 3.5 per cent every year for the Under this decision the net debt of the council group, including CCOs su Watercare and Auckland Transport, is expected to hit \$11 billion by 202. Auckland's overall rates bill is set to rise by 3.5 per cent every year for the Under this decision the net debt of the council group, including CCOs su.			√
7/11/2014	Auckland City Harbour News Central Leader	on rates rise Len Brown backtracks	Auckland's overall rates bill is set to rise by 3.5 per cent every year for the Under this decision the net debt of the council group, including CCOs su Watercare and Auckland Transport, is expected to hit \$11 billion by 202. Auckland's overall rates bill is set to rise by 3.5 per cent every year for the Under this decision the net debt of the council group, including CCOs su			✓ ✓
10/11/2014	New Zealand Herald	on rates rise Short and Sweet: On Watercare salaries	next 10 years Watercare bosses have such extravagant salaries. Watercare and Auckland Transport, is expected to hit \$11 billion by 202! It cannot understand why Watercare bosses have such extravagant salaries. All they have to do to balance the books is increase their rates. And to make a good profit, they can increase them a bit more without any worries of bei undercub to competition. LF. Jones, Te Atalty Peninsula.			✓
11/11/2014	Manukau Courier	In brief: New CEO	Former Manukau Water hoss Raven Jaduram has been appointed chief executive of Watercare, Jaduram has been appointed chief executive of Watercare, Jaduram has been acting chief executive since January when the late Mark Ford went on long-ferm sick leave, Jaduram has been involved in the management of water and wastewater for 24 years and was chief operating officer at Watercare during the 2010 integration of the water services across the Auckland region. Before to returning to Waterca in 2012 he was the chief executive of Murrumbidgee Irrigation in Australia.		✓	

Fig. 19 Sept. 1 Sept.			-	i	, ·		
Section colors Section of the processing section of the consequence of the processing section of the colors of the processing section of the colors of the processing section of the processing secti	11/2014 F	Papakura Courier	In brief: New CEO	January when the late Mark Ford went on long-term sick leave. Jaduram I been involved in the management of water and wastewater for 24 years a was chief operating officer at Watercare during the 2010 integration of the water services across the Auckland region. Before returning to Watercare	d	✓	
Services of the process of the proce	11/2014	New Zealand Herald		With the increasing marketing of domestic rainwater harvesting systems, will Watercare aim to recover the cost of treating this water when it is processed as westewater Peacuse wastewater Anapse are based on the volume of potable water metered into a house, any rainwater that is flushe to waste is not recognised in the customer's Charges. K. O'Sullivan.	a d	✓	
Calculated an experience of the control of the cont	11/2014 N	New Zealand Herald		Your correspondent K. O'Sullivan is under a misapprehension if he thinks Watercare does not recover the cost of tank water flushed down the wastewater system. I have a dual supply town/tank and am billed for wastewater at 100 per cent of the metered volume, whereas those on		✓	
Set 1994		Hamilton News		W Davisen. Mank/ Walkato Regional Council will also look at the possibility of working closely with Watercare Services Ltd, which manages Auckland's water. They will app an additional 555,000 for thembusiness case to explore this option further. Hamilton City councilior Martin Gallagher, who was not in support the business case, said, "it is an interesting issue, because you are going pay \$530,000 to a project, that gives Waikato District two roads and optentially remove one of the partners. "You don't surely spend this iquant of money unless we are fairly confident of the outcome. If they're not plant the new CCO or shared services model, where do we stand? "Strategy an research general manager for Hamilton City Council Blair Bowcott said this is something to be examined in the next Stage. "They have some geographical connection to Watercare, but ultimately if Waikato chose not be part of an entity we and Waipa are part of that would have a different outcome, but the purpose of this study is to examine for the three of us, the nature and shape of how we can collaborate."	oo d d	~	
Self-19014 Self-New Zealand (intelligence of the Company of the Co	11/2014, 1.34pm F	Radio New Zealand				✓	
Sept 10/14 Note Down Traves Advantage Sept 10/14	11/2014 F	Radio New Zealand (online)		A popular bush railway in west Auckland will be permanently closed to the public on safety grounds. The Rainforest Express in the Walkatere Range was closed 18 months ago after a landslide, and its owner Watercare said could not be made completely safe. The two narrow gauge lines carried visitors for 15 years, as-well-as moving Watercare staff and equipment to		✓	
delamon says if is book processed and stage grows will see can of earlier foreign Centract, the said Assertia was pulling without processor confidence or seemed to the processor confid			Letters: Lake Rd plan	So Auckland Council/ Auckland Transport will not improve Lake Rd. It had to be dropped from the 10-Year Plan (unlike ethnic festivals, council overseas travel, etc)	into the city like rabbits into a bag. Speak/ create crisis. Insist on an intensified housing programme, lament the lack of infrastructure, transport options. Enter Auckland Transport and Watercare, two operators distinct from the super-city, uncontrolled by this council. (Bev so billions to administer the roads and the sewer system we already own, we ratepayers, I mean. Michael Richards, Balancor.)	✓	
The Continue of the Continue			chairman says it's a long term game to win back investor confidence	price, still trading 35 cents below its listing price, will take care of itself onc it starts delivering projected profits over time	for Gentrack, he said. Australia was pulling water billing and customer management out of councils to create larger water entities similar to Auckland's Watercare and the UK was creating a competitive water market to enable consumpre to buy from multiple retailer.	y	
lead to lead t	11/2014 V	Western Leader		having their homes seized and sold by the Auckland Council because the	The best thing for our so called super city would be for the mayor to resign. We need a new pilot at the helm, a person with their feet on the ground, who will cut budgets and reduce staff levels. The new mayor should also borrow a chainsaw to slash executive salaries in such outfits as Watercare. Johann Nordberg, Te		√
permanently dispipad in journal SIE Easton have bean committee members of it Validations** Training Society for note than 20 years and six pile year or Validations** Training Society for note than 20 years and six pile year or Validations** Training Society for note than 20 years and six pile year or Validations** Training Society for note that accounts in the six pile of the policy in East action to the six pile of the policy in East Authorities on the six pile of the policy in East Authorities on the six pile of the policy in East Authorities on the six pile of the policy in East Authorities on the six pile of the policy in East Authorities on the six pile of the policy in East Authorities on the disappoint of the policy in East Authorities on the six pile of the policy in East Authorities on the six pile of the policy in East Authorities on the disappoint of the disappoint of the policy in East Authorities on the six pile of the policy in East Authorities on the six pile of the disappoint of the pile of the policy in East Authorities on the six pile of the disappoint of the disappoint of the disappoint of the pile of the pile of the policy in East Authorities on the six pile of the disappoint of the disappoint of the pile of the pi			landslide repair and risk to public shunt the Rainforest Express into mothballs	wondering about a slightly bigger one, the Waltakere Tramline. When will be open again? It was announced on Monday that Watercare has decided that the Rainforest Express will remain out of service indefinitely. The decision will also mean an end to the passenger service previously operat by the Waltakere Tramline Society. An independent geotechnical report hat identified 20 artisk sites across both tramlines, nine of which posed a significant risk to public safety. The report put the cost of reducing risk to acceptable level for public use at these nine sites at more than \$11 million and noted that even then, the residual risk could be "significant".	t ed ss	✓	
Second media Social media Soci	11/2014 V	Western Leader		is permanent. Jim Eyre and Bill Eaton have been committee members of Waitaker Tranline Society for more than 20 years and say they are 1 yutted? by the decision which was announced this week. Eaton said Watercare is being 'overcautous'. Watercare chief executive Raveen Jaduram is sad to see the end of a West Auckland icon but said the decision was straight forward. "As a provider of water and wastewater services, public health and safety sits at the core of what we do as business. The board considers it is impossible to reopen these lines for general use in a way that meets our statutory requirements and our responsibilities regarding the welfare of the public, 'he said. Waitakere Ranges Local Board chairwoman Sandra Coney said she is disappointed with the decision to close down the trains. Former Watercare and Rainfork	it.		~
Devorport Flagstaff Devorport's water exposed to possible correct water exposed to possible conformation or process to possible conformation and are carrying on the state supply exposed for more han a day. Waters at Conformation and are carrying on the state supply exposed for more han a day. Waters at Conformation and are carrying on the state supply in the Devorport area is not interrupted. "We're conflown that this was an act of waters supply. The manhole is the feed of the 2,000-cubin-enter liter water that hat feed begons and." There is no visible evidence of contamination of the water supply. The manhole is the feed of the 2,000-cubin-enter liter water that hat feed begons and." There is no visible evidence of contamination of the water supply. The manhole is the feed of the 2,000-cubin-enter liter water that hat feed begons and." There is no visible evidence of contamination of the water supply. The manhole is the feed of the gate leading to the guideline and the state with the was an act of with feed and feed of the gate leading to the guideline and the state within an hour to fix it. Totals: Totals: Totals: 3	11/2014	NBR Summaries	scaremongers - concentrate on culture. Author: Gretor Coster	relations committee in Parliament. It has been said that once the proposed new laws are passed, WorkSafe New Zealand is not set to swoop on company directors. The bill aims to make health and safety a responsibility of everyone in a business David Clarke is a director of Cranleigh and		✓	
Social media Date Media outlet Posted by Link Facebook Fends of the Manukau harbour Facebook Com/16858829971309/posts/372055186291278. Here is a naticle on Watercare being given the consent to global part and send of the part of the part of the Control of th	11/2014 C	Devonport Flagstaff	exposed to possible	Jelaath Alliance. A manhole cover on the Mt Victoria reservoir was forced open last weeker leaving Devorport's water supply exposed for more than a day. Watercan have isolated both reservoirs (even though only one was affected) as a precaution and are carrying out extensive testing. "We are using alternative sources to ensure supply to the Devorport area is not interrupted. "We're confident that this was an act of vandalism," a spokesperson said. There i on visible evidence of contamination of the water supply. The manhole is the 2,000-cubic-metre litte water tank that feeds Devorport its water. Lost resident Roger Gelles noticed the cover had been prised open during his Sunday morning walk across Mt Victoria. The lock of the gate leading to the grue meplacement was broken as well, he says, Giles called Actionline at am on Sunday morning but noticed on Monday that the cover was still unsecured. He called Watercare to alert them to the safety breach and was	• • • • • • • • •		V
Facebook	cial media				Totals:	3 27	8
Friends of the Manukau Harbou We posted this pic on February 2014. Part of the Unitary plan that had just been passed = P is a Permitted activity (pic available at lin passed = P is a			Friends of the Manukau	https://www.facebook.com/168588229971309/posts/372055186291278.	Here is an article on Watercare being given the consent to put in the Central Interceptor, including a consent to discharge raw sewage into the harbour in storm events http://www.stuff.co.nz//Big-sewerage-project-	Positive Neutra	I Negative √
how many of the members of the Committee for Auckland and the New Zealand Council for Infrastructure hold contracts with council. The following contract data includes Auckland Council for Infrastructure hold contracts with council Zealand Council for Infrastructure hold contracts with council Zealand Council for Infrastructure hold council zealand Council for Infrastructure hold council zealand Council for Infrastructure hold council zealand council zealand includes Auckland Transport). Committee for Auckland council zealand council zealand council zealand council zealand council zealand council zealand zea				Friends of the Manukau Harbou Jeff King	We posted this pic on February 2014. Part of the Unitary plan that had just been passed = P is a Permitted activity (bic available at lin lonly 'like' this toget it to show inny news feed. I wonder if Len Brown would take a swim or catch a fish close to where these permitted activities are taking place?		✓ ✓ ✓
Robertson Who else is trying to help shine a public spotlight on these BIG business					how many of the members of the Committee for Auckland and the New Zealand Council for Infrastructure hold contracts with council. The following contract data includes Auckland Council & its CCO's (except Watercare Services and Auckland Transport). Committee for Auckland. Contract with Council? – Yes 63. Contract with Council? – No 9.	~	
Interests? Is it any wonder that Auckland Council and other Auckland Council Controlled Organisations (COCK), have failed to follow the law and provide genuine transparency in rates spending on private sector consultants and contractors? Just look at who are 'corporate members' of the Committee for Auckland Auckland Council Logo 2014, ATED Logo 2014, Regional Facilities Auckland Logo 2014, Watercare Services Logo 2014, Waterfront Auckland Logo 2014.	1/2014 F	Facebook		https://www.facebook.com/469506176414952/posts/912923175387042	No wonder I'm being 'neck-stamped' as an 'anti-corruption whistle-blower'? Who else is trying to help shine a public spollight on these BIG business interests? is it any wonder that Austland Council and other Austland Council Controlled Organisations (CCOs), have failed to follow the law and provide genuine transparency in rates spending on private sector consultants and contractors? Just look at who are 'corporate members' of the Committee for Austland: Austland Council Logo 2014, AREID Logo 2014, ReTEU Log	✓	

				_			
3/11/2014	Facebook	It's Penny Bright's house, NOT YOURS!	https://www.facebook.com/1710138755878380/posts/1721026548122934	No wonder I'm being' neck-stamped' as an 'anti-corruption whistle-blower'? Who else is trying to help shine a public spotlight on these BIG business interests? is it any wonder that Auckland Council and other Auckland Council Controlled Organisations (CCOs), have failed to follow the law and provide genuine transparency in rates spending on private sector consultants and contractors? Just look transparency in rates spending on private sector consultants and contractors? Just look transparency in rates spending on private sector consultants and contractors? Just look transparency in rates spending on private sector consultants and contractors? Just look transparency in rates spending on private sector consultants and contractors? Just look transparency in rates spending on private sector consultants and contractors?		√	
3/11/2014	Facebook	Paul Pikaahu	https://www.facebook.com/100002226413902/posts/726816314069242.	at who are 'corporate members' of the Committee for Auckland: Auckland Council logo 2014, ATEED Logo 2014, Regional Facilities Auckland Logo 2014, Watercare Services Logo 2014, Waterfront Auckland Logo 2014. [Repost of Penny Bright's post]No wonder I'm being 'neck-stamped' as an 'ar			
				corruption whistle-blower? Who else is trying to help shine a public spedight of these BIG business interests? Is any wonder that Auckland Council and other Auckland Council Controlled Organisations (CCOs), have failed to follow the law and provide genuine transparency in rates spending on private sector consultants and contractors? Just book at who are 'corporate members' of the Committee for Auckland: Auckland Council Logo 2014, ATEGID 2014, Regional Feelities		✓	
3/11/2014	Twitter	C Golloway	https://twitter.com/wave22/status/528951006717935616	Auckland Logo 2014, Watercare Services Logo 2014, Waterfront Auckland Logo 2014 @mayorlenbrownHow are you going getting tenant representation on Watercare			
4/11/2014	Facebook	The Hillary Trail (official)	https://www.facebook.com/story.php?story_fbid=10152821056327720&id=	board? Home ownership fallinghttp://nzh.tw/11352107 @nzheralc. Some good news for a Tuesday Watercare have reopened the Huia Dam Rd so			√
			268027857719#!/HillaryTrail.	the 1st section of the trail from Arataki to Huia is back open. Please take care past the slip site and follow any instructions. Thanks for your patience		✓	
4/11/2014	Twitter	Hillary Trail	https://twitter.com/Hillary_Trail/status/529412824184135680.	Some good news for a Tuesday Watercare have reopened the Huia Dam Rd so the 1st section of the trail from Arataki http://fb.me/2J9KDyAG5		✓	
5/11/2014	Twitter	H2O Talent	https://twitter.com/h2otalent/statuses/529970202398953472.	Bulk water supplier to New Zealand's capita#Watercare appoints new CEO Raveen Jaduram http://ow.ly/DQ3jE		\checkmark	
5/11/2014	Twitter	Guide2.co.nz	https://twitter.com/guide2/status/529746442345529344.	New Watercare CEO announced: The Board of Watercare Services Ltd is pleased to announce the appointment of Rav http://nzne.ws/1uskz>		✓	
5/11/2014	Twitter	Auckland News	https://twitter.com/Auckland/status/529752194015576064.	New Watercare CEO announced: The Board of Watercare Services Ltd is pleased to announce the appointment of Rav http://nzne.ws/1usoR0.		✓	
5/11/2014	Twitter	New Zealand News	https://twitter.com/NZBusinessNews/status/529753997532360704.	New Watercare CEO announced: The Board of Watercare Services Ltd is pleased to announce the appointment of Rav http://nzne.ws/1usoR0.		✓	
5/11/2014	Twitter	Bradley Ambrose	https://twitter.com/NewZcam/status/529779750173024256	Watercare, sorting out a burst pipe on Federal Street, Auckland. @LocalAuckland @AklCouncil. [Image available at lin]		✓	
6/11/2014	Whale Oil (blog)		http://www.whaleoil.co.nz/2014/11/time-say-goodbye-local-government/.	It is fast becoming time raise the prospect that Local Government is an outdated form of bureaucracy and should be dissolved in favour of simple asset management organisations that deal with infrastructure. Rather what we need is simple municipal organisations that are responsible for and manage infrastructure. In Auckland Watercare Services is an excellent example of the structure in piled. Its responsibility is to manage water and sewerage	✓		
6/11/2014	Twitter	RNZ News	https://twitter.com/rnz_news/status/530090675782438912.	Watercare cuts top salary for new CEO http://rnz.to/1006sF3		√	
6/11/2014	Twitter	Todd Niall	https://twitter.com/toddniall/status/530103739638497281.	Watercare cuts top salary for new CEO http://mz.to/10o6sF3.		✓	
8/11/2014	Twitter	David Roberts	https://twitter.com/davidrobertsnz/status/530918484243251200	Quality job Watercare @AklCouncil / next time send Chuck Norris, he's more		•	√
9/11/2014	Twitter	Vince Lovrich	https://twitter.com/VinceLovrich/status/531198491654356993	subtile in execution Are there any issues with water pressure in Henderson for anyone else? I seem		√	-
9/11/2014	Twitter	Vince Lovrich	https://twitter.com/VinceLovrich/status/531200074903064576	to be on thoroughly reduced pressure:/ #Watercar Bloody hell, good job#Watercare services, picked up the phone after 1 ring!!	√	•	
11/11/2014	Twitter	Allaboutauckland.com	https://twitter.com/allaboutAKL/status/531919003003138048.	Burst water main, no cause for alarm:-D#NoRepairsPhew WaterCare ceo takes the stand Judge asks about turnaround time for callouts	٧	√	
12/11/2014	Twitter	Vince Lovrich	https://twitter.com/VinceLovrich/status/532162933405409283.	Holy crap! Good work#Watercare, answering the phone at 2.30am and already	/	•	
12/11/2014	Facebook	Des Tupua	https://www.facebook.com/580498180/posts/10152500908278181.	know about the issue and on the way to fix i#Service. Join the movement to New Zealand. Migration to New Zealand is at record highs.	٧		
				New Zealanders coming home, Australians moving there and people from other countries are all at levels not seen before. New Zealand's economy is going from strength to strength creating job options, job security and one of the world's best lifestyles. At the exp oy out will meet leading employers throughout the country offering jobs to the right people. Just some of the scores of companies coming are Fletchers Construction. Audichaid Transport, Halls Transport, Watercare.	✓		
18/11/2014	Neighbourly	Sara Smith of Epsom		Transcrisseal and Bank of New Zealand Major water leak yesterdigh! HI, Did anyone else on Pah Road/Selwyn road wake up to oa water leak. Our whole back lawn was just about under water and water was pouring out of the drain. Tollet paper et everywhere and not a very pleasant smell!!! LOL. Our amazing neighbour Mike, who is a Plumber rang around and eventually it appeared it was a Water Care problem and not just us as they had			
				lots of calls. Just want to say how impressed we were with Water Care. They turned up and hour later, we had to go and and thought we would have to come back and clean up the mess but Water Care had cleaned everything up and we thought we would be facing a battle. So there are some excellent service provides rout there. The guy from Water Care had dean of when they every evening to make sure we were happy with the clean only! We were very	✓		
24/11/2014	Twitter	Ben Ross	https://twitter.com/BenRoss_AKL/status/536660235113353216.	Podcast on the new CCO also coming up		✓	
		Comments (selected)	Ben Ross	@BenRoss_AKL new CCO would be Watercare right? (read somewhere that it doesn't actually get CCO status until '15 @NigeLU nope - this is the merger of Waterfront Auckland and AC Property Limited		✓ ✓	
24/11/2014	Facebook	Plan My Play	https://www.facebook.com/photo.php?fbid=10153325755714256	A sad day for Aucklanders. A decision has been announced today that Watercare's Rain Forest Express, the delightful narrow gauge railway in the heat of the Watlakere Ranges, will remain closed indefinitely following a 2013 slip. Apparently it would cost between 511+520m to bring it up to the high health/safely standard required to reopen. Such a shame.		✓	
		Comments		Nooo: (oh Im so sad - I kept planning on doing this and never got around to it! That's a shame Delia Merchant, it was a fun adventure. There was another optic the Dam Tram, run by a group of enthusiasts they too use the Watercare tracks,		✓ ✓	
			Plan My Pla	they may also have problems re-opening. Will keep you posted! Hmmm, "The decision will also mean an end to the passenger service previously operated by the Waitakere Tramline Society." Well, that ends that then.		√	
			Karen Housemothe	Aaah. My grandson keeps asking me when it's going to open again. Nanny's		✓	
			Plan My Pla	telling porkies again Not your fault Karen Housemother, officially announced today so you are off the		√	
			Rachel Atkinson	hook! Ditto. Me too		√	
			Caroline Nelly Pomfre	Was always going to do it never did :(√	
			Richard Marks	A shame as it was a lovely day out for all the family, nothing quite like it.		√	
			Louise Petrie	One of the best things to do in auckland. What a shame		✓	
			Samantha Callina	Richard Marks and Claire Marks such a shame but glad we managed to do it when we did xo		✓	
				It was a lovely day out, very sad xx		✓	
				Such a shame :-(:-(- could this even have become a bit of a tourist attraction?		✓	
				That's very sad. It was a wonderful trip to take visitors on.		√	
			Russell Simpkir Amber Claire	Surely Len's tunnel budget could spare that much?		√	
24/11/2014	Twitter	Ravind Chandra	https://twitter.com/RavindChandra/status/536743619244195840.	I wanted 2 pay@mayorlenbrown& @johnkeypm's H20 bill. Watercare: I've 2 get		√	
24/11/2014	Twitter	planmyplay.co.nz	https://twitter.com/PlanMyPlay/status/536772501184188416.	permission from da owners to pay their bill. True stor#stupid. A sad day for Aucklanders. A decision has been announced today that			✓
24/11/2014	Change.org	(Includes over 2000	https://www.change.org/p/save-the-rainforest-express-tell-watercare-	A sad day for Aucklanders. A decision has been announced today that Watercare's Rain Forest Express, the http://fb.me/4vUZXqfRm Tell Watercare/Auckland council to keep the Rainforest Express		✓	
27/11/2014	o.iaiigo.oig	(Includes over 2000 'signatures'/comments)	auckland-council-to-keep-the-rainforest-express-	running.Watercare has issued a news release as of 10.24 am Monday 24			
			running?recruiter=21646061&utm_source=share_petition&utm_medium=f cebook&utm_campaign=share_facebook_responsive&utm_content=small	November announcing the CLOSURE of BOTH Rainforest Express which operated on the Nihotupu Line and Waitakere Tramline Society's leased			✓
				Waitakere Line. If you are unhappy with this decision, PLEASE sign this petition and email Watercare/ Auckland City Council to voice your disapproval. I know I			
25/11/2014	Facebook	Waitakere Tramline and NZ Regional Trains	https://www.facebook.com/www.waitakeretramline.org.nz#/www.waitaker amline.org.nz/posts/878366795531391	will he! STOP PRESS. Watercare has issued a news release as of 10.24 am Monday 24 November announcing the CLOSURE of BOTH Rainforest Express which operated on the Nihotupu Line and Waitakere Tramline Society's leased			
				Waltakere Line. If you are unhappy with this decision, PLEASE phone or email Watercare/ Auckland City Council to voice your disapproval. I know I will be! It may also spell the end of this facebook page unless people want it to continue in Lit's present form.			√

						I	
Comments (se	lected, from Friends of the	Manukau Harbour page)	Wayne Mackenzie	Not happy. I was also very disappointed when they closed road access to the Lower Huia dam. My Great Aunt who was born on Huia Dam road was not			
				capable of walking to the dam and she loved going there. She was excluded from our own asset. Her father helped build the Upper Huia Dam. They did say to me	n		✓
			<u> </u>	they might consider occasionally having an open day - but they never did and I never followed up			
				Noooo !!! Soo sad !!!!			✓
			Joy Vivian-Gree	with kids and even my Grandmotheronly way she could really experience our			✓
			Hilary Jackson	beautiful bush and birds!! Only interested in profit, not giving a crap about community and adding life to it.			√
				Just so sad!	3		∨
				Camp Yeah, I love this, it beautiful, very sad it's closing, its one of our little treasures of	ıt		∨
				this way :(Thank goodness my children have had the opportunity to ride both trains and will			V
			Califier Sories	remember the experiences for their life times. Dark tunnels and wetas are the		✓	
			Friends of the Manukau Harbou	best when your a kid LET WATERCARE KNOW HOW YOU FEEL! Communications Manager			✓
			Hilary Jackson	EMAIL JRedwood@water.co.n; Can I suggest you do another post to the main Titirangi page with these details			
				Say that there's an upswelling of support to try and get this decision changed an we need a deluge of correspondence to be sent to them. You could even write a	d		✓
				short blurb for people to copy and paste into an email to make it super easy. :)			
			Jonny Kno	recall Deputy Mayor Hulse and several Local Board members saying that these	,	√	
			<u> </u>	were purely temporary measures (Sept 2013, Meet the Candidates meeting. Oratia).		•	
			Kerry James Goodney	Super cityyeah right! Goes with other national delusions "Clean Green" "100% Pure". NZ politicians and bureacrats have even hoodwinked the Chinese	•		✓
			L	President Jinping with him refering "100% Pure" WHAT A TRAVESTY!			,
			John Palme	"Health and Safety" is the biggest risk Kiwis face these days. It operates at a lev we don't need nor can afford	el		✓
			Jacqueline Leigh	NO :(:(:(:(:(:(√
				No waythis is a huge loss to our community			~
			Julian Moore	This is shocking and a huge loss for the community; having walked it as part of the Oxfam walk was hoping to ride it by train this Summer. I will be emailing			~
							•
			Friends of the Manukau Harbou	TOP OF PAGE link to the new Rainforest Express FB page and a PETITION to sign, it only takes a few minutes to fill in. Cheers L	· <u> </u>	✓	
			Helen Greenland	Lets all go and lie on the tracks. That is a part of any childs right of passage out			√
			Mara Skokandich Vitasovic	the west cant close down So sad. I have taken many school groups here. Cannot believe it is happening.			
				many people have enjoyed this experience. Sign the petition! Where was the Waitakere Ranges Local Board and how did they not let us know sooner?			✓
			Friends of the Manukau Harboi	If think you will find that the WRLB/Auck Council (and therefore Watercare by			
				default) are partly behind this because of the agenda in the Waitakere Ranges Visitor Management Plan Background Report to "minimise the impacts of			
				visitors on the environment and local communities" This is good read for some			
				background on what is going orhttp://www.piha.org.nz//waitakere-ranges- management/Waitakere Ranges Visitor Management Plan – SubmissiorWe			✓
				have been working with the Waitakere Ranges Combined R&R Group on a submission to the Waitakere ranges Management Plan. The Submission as			
				presented to Auckland C through the Waitakere Ranges Local Board is below or			
			Bronwen Turne	Another poor move by Watercare. The Rainforest Express was such a great way for people of all ages and physical abilities to experience the beauty of the	,		
				Waitakeres, wetas, glow worms,,,, and thru that become advocates for its			✓
25/11/2014	Facebook	Waitakere Tramline and		conservation THE END OF 40 YEARS OF RUNNING ON WAITAKERE TRAMLINE. See			/
		NZ Regional Trains	amline.org.nz/photos/a.212546935446717.59360.212345058800238/8783 1485530922/?tvpe=1.	Explanation below. Thanks to everyone who has supported us			·
		Comments (selected)		Shared – with over 2000 views! Watercare don't care!			✓
			grant Pendergras	Very sad to hear this - it was always a great experience. Thanks to all of your team (past and present) for your passion, dedication, and hospitality over the			✓
			Rex Grace	vears. Very sad to see the end of the service!			_
				That's so sad. This is a special part of Waitakere!			· /
			Andy Foulds				· ·
			Vicki Moffa	won't get the chance			· ·
25/11/2014	Facebook	Waitakere Tramline and		PLEASE SHARE>. What a sad day for tourism around West Auckland (Official			•
		NZ Regional Trains	amline.org.nz/posts/878719208829483.	Page), and locals who have had many happy memories of these beautiful and iconic narrow gauge bush tramlines that have been built over a century ago.			
				Young lovers have met their future partners on the lines while either volunteering (the Waitakere Tramline Society have a wonderful couple that met			
				that way) and couples have proposed at the line(s). We were driving the Harvey			
				Stewart loco with a full train, one day and saw an amorous couple at Picnic Flats on the journey to the dam, and when we cruised past on the return from the dam	; I,		
				the same couple was there, and the guy yelled out to us ecstatically "She said YES!" And couples have been married at Waitakere Line. Birthday parties, a			
				halloween style engagement party (I know of one), and many other celebrations have occurred in the course of the public running of trains on these lines. We			✓
				have even had interest from a tourist operator wanting to partner with us a long			
				time ago which we had to politely decline. AUCKLAND COUNCIL Please reconsider your decision to close both lines. This facebook page, Friends of the			
				Manukau Harbour, Waitakere Ranges - WEST, West Auckland for Kids, West Auckland (official page) all support these lines and the interest and			
Ì	i i	Ì	l	disappointment in your current decision has been overwhelming. Public>> Pleas	e		
1							
			I	feel free to copy and paste this article and any anything you might like to add, to an email to JRedwood@water.co.nz (Watercare) or			
				an email to JRedwood@water.co.nz (Watercare) or http://aucklandcouncil.custhelp.com/app/ask (A query form) (Auckland Council). Phone (09) 301 0101.			
25/11/2014	Change.org		https://www.change.org/p/save-the-rainforest-express-save-the-rainforest-express/u8457967ecruiter=51717908.um source=share_update8.um	an email to JRedwood@water.co.nz (Watercare) or http://aucklandcouncil.custhelp.com/app/ask (A query form) (Auckland Council).	of		
25/11/2014	Change.org		https://www.change.org/p/save-the-rainforest-express-save-the-rainforest-express/united-style-feronaler-51717908.utm_source-share_update&utm_edium-twitter&utm_campaign=share_twitter_responsive.	an email to JRedwood® water.co.nz (Watercare) or http://aucklandcouncil.custhelp.com/app/ask (A query form) (Auckland Council) Phone (0g) 301 0101. Letter to CEO of Watercare Raveen Jaduram. Good Morning Raveen, Further to true conversation earlier with your PA please find an ongoing petition from many the community regarding the closure of the Rainforest Express. Our community	of		
25/11/2014	Change.org		express/u/8845796?recruiter=5171790&utm_source=share_update&utm_	an email to JRedwood@water.co.nz (Watercare) or http://auckland.councli.cuthelp.com/app/ask (A query form) (Auckland Council) Phone (0g) 301 0101. Letter to CEO of Watercare Raveen Jaduram. Good Morning Raveen, Further to two conversation earlier with your PA please find an ongoing petition from many the community pregarding the closure of the Rainforest Express. Our community see this as a great loss, both from a historical and future perspective. Part of the Council remit is to see a flourishing thirring Waltakeer, one that bulks on the	of		
25/11/2014	Change.org		express/u/8845796?recruiter=5171790&utm_source=share_update&utm_	an email to JRedwood@water.co.nz (Watercare) or http://auckland.council.custhelp.com/app/ask (A query form) (Auckland Council) Phone (09) 301 0101. Letter to CEO of Watercare Raveen Jaduram. Good Morning Raween, Further to true community regarding the closure of the Rainforest Express. Our community see this as a great loss, both from a historical and future perspective. Part of the Council remit is to see a flourishing thirring Waitsker, one that builds on the beauty of our natural environment and invites people to explore its uniqueness. Please see attached on ongoing petition that in a mere 24 hours has 1,340	of		√
25/11/2014	Change.org		express/u/8845796?recruiter=5171790&utm_source=share_update&utm_	an email to JRedwood@water.co.nz (Watercare) or http://aucklandcouncil.custhelp.com/app/ask (A query form) (Auckland Council) Phone (99) 301 0101. Letter to CEO of Watercare Raveen Jaduram. Good Moming Raveen, Further to with comversation earlier with your PA please find an ongoing petition from many the community regarding the closure of the Rainforest Express. Our community see this as a great loss, both from a historical and future perspective. Part of the council remit is to see al flourishing thriving Waltakere, one that builds on the beauty of our natural environment and invites people to explore its uniqueness.	of		√
25/11/2014	Change.org		express/u/8845796?recruiter=5171790&utm_source=share_update&utm_	an email to JRedwood@water.co.nz (Watercare) or http://auckland.council.custhelp.com/app/ask (A query form) (Auckland Council) Phone (98) 301 0101. Letter to CEO of Watercare Raveen Jaduram. Good Morning Raveen. Further to environmental control of the Council of the Council of the Council of the Council of the environmental of the Council of th	of		√
25/11/2014	Change.org		express/u/8845796?recruiter=5171790&utm_source=share_update&utm_	an email to JRedwood @ water.co.nz (Watercare) or http://auckland.council.custhelp.com/app/ask (A query form) (Auckland Council) Phone (93) 301 0101. Letter to CEO of Watercare Review. Laduram. Good Morning Raveen, Further to emy conversation earlier with your PA please find an ongoing petition from many the community regarding the closure of the Rainforest Express. Our community see this as a great loss, both from a historical and future perspective. Part of the council remit is to see a flourishing through Watlakere, one that bulids on the beauty of our neutral environment and invites people to explore its uniqueness. Please see attached on ongoing petition that in a mere 24 hours has 1,340 supporters. This is a reflection on how many people believe in keeping such a significant part of our heritage in the Watlakere's open, providing ongoing employment and tourism opportunities to the Ranges. You can find it here. https://www.change.org/pi/save-the-rainforest-express-save-the-rainforest- spress. We will keep campaigning for change. Please reconsider this. We love	of		√
	Change.org	Friends of the Manukau	express/w8457967/ecruiter=511790&utm source=share update&utm- edium-twitter&utm campaign=share twitter responsive.	an email to JRedwood® water.co.nz (Watercare) or http://auckland.council.phone (09) 301 0101. Letter to CEO of Watercare Raveen Jaduram. Good Morning Raveen, Further to my conversation earlier with your PA please find an ongoing petition from many the community regarding the closure of the Rainforest Express. Our community see this as a great loss, both from a historical and future perspective. Part of the council remit is to see a flourishing thirving Waitskere, one that builds on the beauty of our natural environment and invites people to explore its uniqueness. Please see attached on ongoing petition that in a mere 24 hours has 1,340 supporters. This is a reflection on how many people believe in keeping such a significant part of our hertage in the Waitskere's open, providing ongoing employment and tourism opportunities to the Ranges. You can find it here. https://www.change.org/sixave-the-aninforest-express-save-the-rainforest-express-s	ò		√
25/11/2014 25/11/2014		Friends of the Manukau Harbour	express/w8457967/ecruiter=511790&utm source=share update&utm- edium-twitter&utm campaign=share twitter responsive.	an email to JRedwood® water.co.nz (Watercare) or http://auckland.councili.phone (09) 301 0101. Letter to CEO of Watercare Raveen Jaduram. Good Morning Raveen, Further to my conversation earlier with your PA please find an ongoing petition from many the community regarding the closure of the Rainforest Express. Our community see this as a great loss, both from a historical and future perspective. Part of the council remit is to see a flourishing thirving Waitskere, one that builds on the beauty of our natural environment and invites people to explore its uniqueness. Please see attached on ongoing petition that in a mere 24 hours has 1,340 supporters. This is a reflection on how many people believe in keeping such a significant part of our hertage in the Waitskere's open, providing ongoing employment and tourism opportunities to the Ranges. You can find it here. https://www.change.org/b/save-the-nainforest-express-save-the-rainforest-express-	of		✓
			express/u8457967recruiter=5171790&utm_source=share_update&utm_edium=twitter&utm_campaign=share_twitter_responsive. https://www.facebook.com/www.waitakeretramline.org.nz#J/FriendsoftheMhttps://www.facebook.com/www.waitakeretramline.org.nz#J/FriendsoftheMhttps://www.facebook.com/www.waitakeretramline.org.nz#J/FriendsoftheMhttps://www.facebook.com/www.waitakeretramline.org.nz#J/FriendsoftheMhttps://www.facebook.com/www.waitakeretramline.org.nz#J/FriendsoftheMhttps://www.facebook.com/www.waitakeretramline.org.nz#J/FriendsoftheMhttps://www.facebook.com/www.waitakeretramline.org.nz#J/FriendsoftheMhttps://www.facebook.com/www.waitakeretramline.org.nz#J/FriendsoftheMhttps://www.facebook.com/www.waitakeretramline.org.nz#J/FriendsoftheMhttps://www.facebook.com/www.waitakeretramline.org.nz#J/FriendsoftheMhttps://www.facebook.com/www.waitakeretramline.org.nz#J/FriendsoftheMhttps://www.facebook.com/www.waitakeretramline.org.nz#J/FriendsoftheMhttps://www.facebook.com/www.waitakeretramline.org.nz#J/FriendsoftheMhttps://www.facebook.com/www.waitakeretramline.org.nz#J/FriendsoftheMhttps://www.facebook.com/www.waitakeretramline.org.nz#J/FriendsoftheMhttps://www.facebook.com/www.waitakeretramline.org.nz#J/FriendsoftheMhttps://www.facebook.com/www.waitakeretramline.org.nz#J/FriendsoftheMhttps://www.facebook.com/www.waitakeretramline.org.nz#J/FriendsoftheMhttps://www.facebook.com/www.waitakeretramline.org.nz#J/FriendsoftheMhttps://www.facebook.com/www.waitakeretramline.org.nz#J/FriendsoftheMhttps://www.facebook.com/www.waitakeretramline.org.nz#J/FriendsoftheMhttps://www.facebook.com/www.waitakeretramline.org.nz#J/FriendsoftheMhttps://www.facebook.com/www.waitakeretramline.org.nz#J/FriendsoftheMhttps://www.facebook.com/www.waitakeretramline.org.nz#J/FriendsoftheMhttps://www.facebook.com/www.waitakeretramline.org.nz#J/FriendsoftheMhttps://www.facebook.com/www.waitakeretramline.org.nz#J/FriendsoftheMhttps://www.facebook.com/www.waitakeretramline.org.nz#J/FriendsoftheMhttps://www.facebook.com/www.waitakeretramline.org.nz#J/Friendsofth	an email to JRedwood® water.co.nz (Watercare) or http://auckland.councili.phone (0g) 301 0101. Letter to CEO of Watercare Raween Jaduram. Good Morning Raween, Further to my conversation earlier with your PA please find an ongoing petition from many the community regarding the closure of the Rainforest Express. Our community see this as a great loss, both from a historical and future perspective. Part of the council remit is to see a flourishing thirving Waitskere, one that builds on the beauty of our natural environment and invites people to explore its uniqueness. Please see attached on ongoing petition that in a mere 24 hours has 1,340 supporters. This is a reflection on how many people believe in keeping such a significant part of our hertage in the Waitsker's open, providing ongoing employment and tourism opportunities to the Ranges. You can find it here. https://www.change.org/sixsver-the-rainforest-express-save-the-rainforest-express-	of		V
			express/u8457967recruiter=5171790&utm_source=share_update&utm_edium=twitter&utm_campaign=share_twitter_responsive. https://www.facebook.com/www.waitakeretramline.org.nz#J/FriendsoftheMhttps://www.facebook.com/www.waitakeretramline.org.nz#J/FriendsoftheMhttps://www.facebook.com/www.waitakeretramline.org.nz#J/FriendsoftheMhttps://www.facebook.com/www.waitakeretramline.org.nz#J/FriendsoftheMhttps://www.facebook.com/www.waitakeretramline.org.nz#J/FriendsoftheMhttps://www.facebook.com/www.waitakeretramline.org.nz#J/FriendsoftheMhttps://www.facebook.com/www.waitakeretramline.org.nz#J/FriendsoftheMhttps://www.facebook.com/www.waitakeretramline.org.nz#J/FriendsoftheMhttps://www.facebook.com/www.waitakeretramline.org.nz#J/FriendsoftheMhttps://www.facebook.com/www.waitakeretramline.org.nz#J/FriendsoftheMhttps://www.facebook.com/www.waitakeretramline.org.nz#J/FriendsoftheMhttps://www.facebook.com/www.waitakeretramline.org.nz#J/FriendsoftheMhttps://www.facebook.com/www.waitakeretramline.org.nz#J/FriendsoftheMhttps://www.facebook.com/www.waitakeretramline.org.nz#J/FriendsoftheMhttps://www.facebook.com/www.waitakeretramline.org.nz#J/FriendsoftheMhttps://www.facebook.com/www.waitakeretramline.org.nz#J/FriendsoftheMhttps://www.facebook.com/www.waitakeretramline.org.nz#J/FriendsoftheMhttps://www.facebook.com/www.waitakeretramline.org.nz#J/FriendsoftheMhttps://www.facebook.com/www.waitakeretramline.org.nz#J/FriendsoftheMhttps://www.facebook.com/www.waitakeretramline.org.nz#J/FriendsoftheMhttps://www.facebook.com/www.waitakeretramline.org.nz#J/FriendsoftheMhttps://www.facebook.com/www.waitakeretramline.org.nz#J/FriendsoftheMhttps://www.facebook.com/www.waitakeretramline.org.nz#J/FriendsoftheMhttps://www.facebook.com/www.waitakeretramline.org.nz#J/FriendsoftheMhttps://www.facebook.com/www.waitakeretramline.org.nz#J/FriendsoftheMhttps://www.facebook.com/www.waitakeretramline.org.nz#J/FriendsoftheMhttps://www.facebook.com/www.waitakeretramline.org.nz#J/FriendsoftheMhttps://www.facebook.com/www.waitakeretramline.org.nz#J/Friendsofth	an email to JRedwood® water.co.nz (Watercare) or http://auckland.council.phone (0g) 301 0101. Letter to CEO Of Watercare Raveen Jaduram. Good Morning Raveen, Further to two conversation earlier with your PA please find an ongoing petition from many the community regarding the closure of the Rainforest Express. Our community see this as a great loss, both from a historical and future perspective. Part of the council remit is to see a flourishing thirving Waitskere, one that bulks on the beauty of our natural environment and invites people to explore its uniqueness. Please see attached on ongoing petition that in a mere 24 hours has 1,340 supporters. This is a reflection on how many people believe in keeping such a significant part of our hertiage in the Waitsker's copen, providing orgoing employment and tourism opportunities to the Ranges. You can find it here. https://www.change.org/s/save-the-ainforest-express-save-the-rainforest-express-save-the-rainforest-express-save-the-rainforest-express-save-the-rainforest-express-save-the-rainforest-express-save-the-rainforest-express save-the-rainforest-express save-the-rainforest-express-express-express-express-expre	of		*
			express/u8457967recruiter=5171790&utm_source=share_update&utm_edium=twitter&utm_campaign=share_twitter_responsive. https://www.facebook.com/www.waitakeretramline.org.nz#J/FriendsoftheMhttps://www.facebook.com/www.waitakeretramline.org.nz#J/FriendsoftheMhttps://www.facebook.com/www.waitakeretramline.org.nz#J/FriendsoftheMhttps://www.facebook.com/www.waitakeretramline.org.nz#J/FriendsoftheMhttps://www.facebook.com/www.waitakeretramline.org.nz#J/FriendsoftheMhttps://www.facebook.com/www.waitakeretramline.org.nz#J/FriendsoftheMhttps://www.facebook.com/www.waitakeretramline.org.nz#J/FriendsoftheMhttps://www.facebook.com/www.waitakeretramline.org.nz#J/FriendsoftheMhttps://www.facebook.com/www.waitakeretramline.org.nz#J/FriendsoftheMhttps://www.facebook.com/www.waitakeretramline.org.nz#J/FriendsoftheMhttps://www.facebook.com/www.waitakeretramline.org.nz#J/FriendsoftheMhttps://www.facebook.com/www.waitakeretramline.org.nz#J/FriendsoftheMhttps://www.facebook.com/www.waitakeretramline.org.nz#J/FriendsoftheMhttps://www.facebook.com/www.waitakeretramline.org.nz#J/FriendsoftheMhttps://www.facebook.com/www.waitakeretramline.org.nz#J/FriendsoftheMhttps://www.facebook.com/www.waitakeretramline.org.nz#J/FriendsoftheMhttps://www.facebook.com/www.waitakeretramline.org.nz#J/FriendsoftheMhttps://www.facebook.com/www.waitakeretramline.org.nz#J/FriendsoftheMhttps://www.facebook.com/www.waitakeretramline.org.nz#J/FriendsoftheMhttps://www.facebook.com/www.waitakeretramline.org.nz#J/FriendsoftheMhttps://www.facebook.com/www.waitakeretramline.org.nz#J/FriendsoftheMhttps://www.facebook.com/www.waitakeretramline.org.nz#J/FriendsoftheMhttps://www.facebook.com/www.waitakeretramline.org.nz#J/FriendsoftheMhttps://www.facebook.com/www.waitakeretramline.org.nz#J/FriendsoftheMhttps://www.facebook.com/www.waitakeretramline.org.nz#J/FriendsoftheMhttps://www.facebook.com/www.waitakeretramline.org.nz#J/FriendsoftheMhttps://www.facebook.com/www.waitakeretramline.org.nz#J/FriendsoftheMhttps://www.facebook.com/www.waitakeretramline.org.nz#J/Friendsofth	an email to JRedwood @ water.com.z (Watercare) or http://auckland.council.zushelp.com/app/ask (A query form) (Auckland Council) Phone (90) 301 0101. Letter to CEO of Watercare Raveen Jaduram. Good Morning Raveen, Further to my conversation earlier with your PA please find an ongoing petition from many the community regarding the closure of the Rainforest Express. Our community see this as a great loss, both from a historical and future perspective. Part of the beauty of our natural environment and invites people to explore its uniqueness. Please see attached on ongoing petition that in a mere 24 hours has 1,340 supporters. This is a reflection on how many people believe in keeping such a significant part of our hertage in the Waitaker's copen providing ongoing employment and touriers opportunities to the Ranges. You can find it here. https://www.chang.com/jsave-the-rainforest-express-save-the-rainforest-express. We till keep campaigning for change. Please reconsider this. We love the our community, the ranges and the Rainforest Express. Yours sincerely, With many find that part of the reason the Rainforest Express has been canned is because of the Waitakere Ranges Visitor Management Plan This snippet is form a submission on the Plan form the Plan Residents & Ratepayser (From Combined Residents and Ratepayer Group Waitakere Ranges Heritage Area) was a destination for overseas tourists "to help protect the valued featilise of the Ranges." We note that the Background Report's Conclusions	of		*
			express/u8457967recruiter=5171790&utm_source=share_update&utm_edium=twitter&utm_campaign=share_twitter_responsive. https://www.facebook.com/www.waitakeretramline.org.nz#J/FriendsoftheMhttps://www.facebook.com/www.waitakeretramline.org.nz#J/FriendsoftheMhttps://www.facebook.com/www.waitakeretramline.org.nz#J/FriendsoftheMhttps://www.facebook.com/www.waitakeretramline.org.nz#J/FriendsoftheMhttps://www.facebook.com/www.waitakeretramline.org.nz#J/FriendsoftheMhttps://www.facebook.com/www.waitakeretramline.org.nz#J/FriendsoftheMhttps://www.facebook.com/www.waitakeretramline.org.nz#J/FriendsoftheMhttps://www.facebook.com/www.waitakeretramline.org.nz#J/FriendsoftheMhttps://www.facebook.com/www.waitakeretramline.org.nz#J/FriendsoftheMhttps://www.facebook.com/www.waitakeretramline.org.nz#J/FriendsoftheMhttps://www.facebook.com/www.waitakeretramline.org.nz#J/FriendsoftheMhttps://www.facebook.com/www.waitakeretramline.org.nz#J/FriendsoftheMhttps://www.facebook.com/www.waitakeretramline.org.nz#J/FriendsoftheMhttps://www.facebook.com/www.waitakeretramline.org.nz#J/FriendsoftheMhttps://www.facebook.com/www.waitakeretramline.org.nz#J/FriendsoftheMhttps://www.facebook.com/www.waitakeretramline.org.nz#J/FriendsoftheMhttps://www.facebook.com/www.waitakeretramline.org.nz#J/FriendsoftheMhttps://www.facebook.com/www.waitakeretramline.org.nz#J/FriendsoftheMhttps://www.facebook.com/www.waitakeretramline.org.nz#J/FriendsoftheMhttps://www.facebook.com/www.waitakeretramline.org.nz#J/FriendsoftheMhttps://www.facebook.com/www.waitakeretramline.org.nz#J/FriendsoftheMhttps://www.facebook.com/www.waitakeretramline.org.nz#J/FriendsoftheMhttps://www.facebook.com/www.waitakeretramline.org.nz#J/FriendsoftheMhttps://www.facebook.com/www.waitakeretramline.org.nz#J/FriendsoftheMhttps://www.facebook.com/www.waitakeretramline.org.nz#J/FriendsoftheMhttps://www.facebook.com/www.waitakeretramline.org.nz#J/FriendsoftheMhttps://www.facebook.com/www.waitakeretramline.org.nz#J/FriendsoftheMhttps://www.facebook.com/www.waitakeretramline.org.nz#J/Friendsofth	an email to JRedwood @ water.com.z (Watercare) or this/Jauckland.council. phone (0g) 301 0101. Letter to CEO of Watercare Raveen Jaduram. Good Morning Raveen, Further to my conversation earlier with your PA please find an ongoing petition from many the community regarding the closure of the Rainforest Express. Our community see this as a great loss, both from a historical and future perspective. Part of the council remit is to see a flourishing thirting Waterker, one that builds on the beauty of our natural environment and invites people to explore its uniqueness. Please see attached on ongoing petition that in a mere 24 hours has 1,340 supporters. This is a reflection on how many people believe in keeping such a significant part of our hertage in the Waterker's open, providing ongoing employment and touriern opportunities to the Ranges. You can find it here. https://www.change.org/sizes-wher-ainforest-opperss-save-the-rainforest-opperss-save-the-rainforest-oppers-save-the-rainforest-oppers-save-the-rainforest-oppers-save-the-rainforest-oppers save-the-rainforest-oppers save-the-rainforest-oppers save-the-rainforest-oppers save-the-rainforest-oppers save-the-rainforest-oppers-save-the-rain	of		✓
			express/u8457967recruiter=5171790&utm_source=share_update&utm_edium=twitter&utm_campaign=share_twitter_responsive. https://www.facebook.com/www.waitakeretramline.org.nz#J/FriendsoftheMhttps://www.facebook.com/www.waitakeretramline.org.nz#J/FriendsoftheMhttps://www.facebook.com/www.waitakeretramline.org.nz#J/FriendsoftheMhttps://www.facebook.com/www.waitakeretramline.org.nz#J/FriendsoftheMhttps://www.facebook.com/www.waitakeretramline.org.nz#J/FriendsoftheMhttps://www.facebook.com/www.waitakeretramline.org.nz#J/FriendsoftheMhttps://www.facebook.com/www.waitakeretramline.org.nz#J/FriendsoftheMhttps://www.facebook.com/www.waitakeretramline.org.nz#J/FriendsoftheMhttps://www.facebook.com/www.waitakeretramline.org.nz#J/FriendsoftheMhttps://www.facebook.com/www.waitakeretramline.org.nz#J/FriendsoftheMhttps://www.facebook.com/www.waitakeretramline.org.nz#J/FriendsoftheMhttps://www.facebook.com/www.waitakeretramline.org.nz#J/FriendsoftheMhttps://www.facebook.com/www.waitakeretramline.org.nz#J/FriendsoftheMhttps://www.facebook.com/www.waitakeretramline.org.nz#J/FriendsoftheMhttps://www.facebook.com/www.waitakeretramline.org.nz#J/FriendsoftheMhttps://www.facebook.com/www.waitakeretramline.org.nz#J/FriendsoftheMhttps://www.facebook.com/www.waitakeretramline.org.nz#J/FriendsoftheMhttps://www.facebook.com/www.waitakeretramline.org.nz#J/FriendsoftheMhttps://www.facebook.com/www.waitakeretramline.org.nz#J/FriendsoftheMhttps://www.facebook.com/www.waitakeretramline.org.nz#J/FriendsoftheMhttps://www.facebook.com/www.waitakeretramline.org.nz#J/FriendsoftheMhttps://www.facebook.com/www.waitakeretramline.org.nz#J/FriendsoftheMhttps://www.facebook.com/www.waitakeretramline.org.nz#J/FriendsoftheMhttps://www.facebook.com/www.waitakeretramline.org.nz#J/FriendsoftheMhttps://www.facebook.com/www.waitakeretramline.org.nz#J/FriendsoftheMhttps://www.facebook.com/www.waitakeretramline.org.nz#J/FriendsoftheMhttps://www.facebook.com/www.waitakeretramline.org.nz#J/FriendsoftheMhttps://www.facebook.com/www.waitakeretramline.org.nz#J/Friendsofth	an email to JRedwood & water.com.z (Watercare) or http://auckland.council.phone (0g) 301 0101. Letter to CEO of Watercare Raveen Jaduram. Good Morning Raveen, Further to my conversation earlier with your PA please find an ongoing petition from many the community regarding the closure of the Rainforest Express. Our community see this as a great loss, both from a historical and future perspective. Part of the council remit is to see a flourishing thirting Waterser, one that builds on the beauty of our natural environment and invites people to explore its uniqueness. Please see attached on ongoing petition that in a mere 24 hours has 1,340 supporters. This is a reflection on how many people believe in keeping such a sprillicant part of our hertiage in the Waitaker's copen, providing ongoing employment and tourism opportunities to the Ranges. You can find it here higher.//www.change.org/size-whe-nainforest-orgers-save-the-rainforest-orgers-save-the-rainforest-orgers-save-the-rainforest-orgers-save-the-rainforest-orgers-save-the-rainforest-orgers-save-the-rainforest-orgers-save-the-rainforest-orgers-save-the-rainforest-orgers-save-the-rainforest-orgers-save-the-rainforest-orgers-save-the-rainforest-orgers-save-the-rainforest-orgers-save-the-rainforest-orger-save-the-rainfores	of		✓
			express/u8457967recruiter=5171790&utm_source=share_update&utm_edium=twitter&utm_campaign=share_twitter_responsive. https://www.facebook.com/www.waitakeretramline.org.nz#J/FriendsoftheMhttps://www.facebook.com/www.waitakeretramline.org.nz#J/FriendsoftheMhttps://www.facebook.com/www.waitakeretramline.org.nz#J/FriendsoftheMhttps://www.facebook.com/www.waitakeretramline.org.nz#J/FriendsoftheMhttps://www.facebook.com/www.waitakeretramline.org.nz#J/FriendsoftheMhttps://www.facebook.com/www.waitakeretramline.org.nz#J/FriendsoftheMhttps://www.facebook.com/www.waitakeretramline.org.nz#J/FriendsoftheMhttps://www.facebook.com/www.waitakeretramline.org.nz#J/FriendsoftheMhttps://www.facebook.com/www.waitakeretramline.org.nz#J/FriendsoftheMhttps://www.facebook.com/www.waitakeretramline.org.nz#J/FriendsoftheMhttps://www.facebook.com/www.waitakeretramline.org.nz#J/FriendsoftheMhttps://www.facebook.com/www.waitakeretramline.org.nz#J/FriendsoftheMhttps://www.facebook.com/www.waitakeretramline.org.nz#J/FriendsoftheMhttps://www.facebook.com/www.waitakeretramline.org.nz#J/FriendsoftheMhttps://www.facebook.com/www.waitakeretramline.org.nz#J/FriendsoftheMhttps://www.facebook.com/www.waitakeretramline.org.nz#J/FriendsoftheMhttps://www.facebook.com/www.waitakeretramline.org.nz#J/FriendsoftheMhttps://www.facebook.com/www.waitakeretramline.org.nz#J/FriendsoftheMhttps://www.facebook.com/www.waitakeretramline.org.nz#J/FriendsoftheMhttps://www.facebook.com/www.waitakeretramline.org.nz#J/FriendsoftheMhttps://www.facebook.com/www.waitakeretramline.org.nz#J/FriendsoftheMhttps://www.facebook.com/www.waitakeretramline.org.nz#J/FriendsoftheMhttps://www.facebook.com/www.waitakeretramline.org.nz#J/FriendsoftheMhttps://www.facebook.com/www.waitakeretramline.org.nz#J/FriendsoftheMhttps://www.facebook.com/www.waitakeretramline.org.nz#J/FriendsoftheMhttps://www.facebook.com/www.waitakeretramline.org.nz#J/FriendsoftheMhttps://www.facebook.com/www.waitakeretramline.org.nz#J/FriendsoftheMhttps://www.facebook.com/www.waitakeretramline.org.nz#J/Friendsofth	an email to JRedwood® water.co.nz (Watercare) or http://auckland.councili.phone (0g) 301 0101. Letter to CEO O'Watercare Raveen Jaduram. Good Morning Raveen, Further to my conversation earlier with your PA please find an ongoing petition from many the community regarding the closure of the Rainforest Express. Our community see this as a great loss, both from a historical and future perspective. Part of the council remit is to see a flourishing thirving Waitskere, one that builds on the beauty of our natural environment and invites people to explore its uniqueness. Please see attached on ongoing petition that in a mere 24 hours has 1,340 supporters. This is a reflection on how many people believe in keeping such a significant part of our hertiage in the Waitsker's copen, providing orgoing employment and tourism opportunities to the Ranges. You can find it here. https://www.change.org/s/save-the-ainforest-express-save-the-rainforest-express-save-the-rainforest-express-save-the-rainforest-express-save-the-rainforest-express-save-the-rainforest-express-save-the-rainforest-express save-the-rainforest-express save-the-rainforest-express for the our community, the ranges and the Rainforest Express has been canned is because of the Waitakere Ranges Hers this. We love the our community, the ranges and the Rainforest Express has been canned is because of the Waitakere Ranges Hers Services in Sneppets from a submission on the Plan from the Piha Residents & Ratepayers (From Combined Re.a. sidents and Ratepayer Group Waitakere Ranges Hersiage Area) We also strongly support the policy of Council not to actively promote the Heritage Area sa destination for overseas tourists to help protect the valued qualities of the Ranges. We note that the Background Report's Conclusions state that "these management policies are working". We would like the Plan to recommend strongly the continuation of this approach' and also from their particular and the particular and the part of the policy of Council onto to actively promote the Heritage	of		*
			express/u8457967recruiter=5171790&utm_source=share_update&utm_edium=twitter&utm_campaign=share_twitter_responsive. https://www.facebook.com/www.waitakeretramline.org.nz#J/FriendsoftheMhttps://www.facebook.com/www.waitakeretramline.org.nz#J/FriendsoftheMhttps://www.facebook.com/www.waitakeretramline.org.nz#J/FriendsoftheMhttps://www.facebook.com/www.waitakeretramline.org.nz#J/FriendsoftheMhttps://www.facebook.com/www.waitakeretramline.org.nz#J/FriendsoftheMhttps://www.facebook.com/www.waitakeretramline.org.nz#J/FriendsoftheMhttps://www.facebook.com/www.waitakeretramline.org.nz#J/FriendsoftheMhttps://www.facebook.com/www.waitakeretramline.org.nz#J/FriendsoftheMhttps://www.facebook.com/www.waitakeretramline.org.nz#J/FriendsoftheMhttps://www.facebook.com/www.waitakeretramline.org.nz#J/FriendsoftheMhttps://www.facebook.com/www.waitakeretramline.org.nz#J/FriendsoftheMhttps://www.facebook.com/www.waitakeretramline.org.nz#J/FriendsoftheMhttps://www.facebook.com/www.waitakeretramline.org.nz#J/FriendsoftheMhttps://www.facebook.com/www.waitakeretramline.org.nz#J/FriendsoftheMhttps://www.facebook.com/www.waitakeretramline.org.nz#J/FriendsoftheMhttps://www.facebook.com/www.waitakeretramline.org.nz#J/FriendsoftheMhttps://www.facebook.com/www.waitakeretramline.org.nz#J/FriendsoftheMhttps://www.facebook.com/www.waitakeretramline.org.nz#J/FriendsoftheMhttps://www.facebook.com/www.waitakeretramline.org.nz#J/FriendsoftheMhttps://www.facebook.com/www.waitakeretramline.org.nz#J/FriendsoftheMhttps://www.facebook.com/www.waitakeretramline.org.nz#J/FriendsoftheMhttps://www.facebook.com/www.waitakeretramline.org.nz#J/FriendsoftheMhttps://www.facebook.com/www.waitakeretramline.org.nz#J/FriendsoftheMhttps://www.facebook.com/www.waitakeretramline.org.nz#J/FriendsoftheMhttps://www.facebook.com/www.waitakeretramline.org.nz#J/FriendsoftheMhttps://www.facebook.com/www.waitakeretramline.org.nz#J/FriendsoftheMhttps://www.facebook.com/www.waitakeretramline.org.nz#J/FriendsoftheMhttps://www.facebook.com/www.waitakeretramline.org.nz#J/Friendsofth	an email to JRedwood® water.co.nz (Watercare) or http://auckland.council.phone (09) 301 0101. Letter to CEO Of Watercare Raveen Jaduram. Good Morning Raveen, Further to the conversation earlier with your PA please find an ongoing petition from many the community regarding the closure of the Rainforest Express. Our community see this as a great loss, both from a historical and future perspective. Part of the council remit is to see a flourishing thirring Waitsker, one that bulks on the beauty of our natural environment and invites people to explore its uniqueness. Please see attached on ongoing petition that in a mere 24 hours has 1,340 supporters. This is a reflection on how many people believe in keeping such a significant part of our heralige in the Waitsker's open, providing ongoing employment and tourism opportunities to the Ranges. You can find it here. https://www.chango.org/s/save-the-anidroset-sepress-save-the-rainforest-express-save-the-rainforest-express-save-the-rainforest-sepress-sa	of		·
			express/u8457967recruiter=5171790&utm_source=share_update&utm_edium=twitter&utm_campaign=share_twitter_responsive. https://www.facebook.com/www.waitakeretramline.org.nz#J/FriendsoftheMhttps://www.facebook.com/www.waitakeretramline.org.nz#J/FriendsoftheMhttps://www.facebook.com/www.waitakeretramline.org.nz#J/FriendsoftheMhttps://www.facebook.com/www.waitakeretramline.org.nz#J/FriendsoftheMhttps://www.facebook.com/www.waitakeretramline.org.nz#J/FriendsoftheMhttps://www.facebook.com/www.waitakeretramline.org.nz#J/FriendsoftheMhttps://www.facebook.com/www.waitakeretramline.org.nz#J/FriendsoftheMhttps://www.facebook.com/www.waitakeretramline.org.nz#J/FriendsoftheMhttps://www.facebook.com/www.waitakeretramline.org.nz#J/FriendsoftheMhttps://www.facebook.com/www.waitakeretramline.org.nz#J/FriendsoftheMhttps://www.facebook.com/www.waitakeretramline.org.nz#J/FriendsoftheMhttps://www.facebook.com/www.waitakeretramline.org.nz#J/FriendsoftheMhttps://www.facebook.com/www.waitakeretramline.org.nz#J/FriendsoftheMhttps://www.facebook.com/www.waitakeretramline.org.nz#J/FriendsoftheMhttps://www.facebook.com/www.waitakeretramline.org.nz#J/FriendsoftheMhttps://www.facebook.com/www.waitakeretramline.org.nz#J/FriendsoftheMhttps://www.facebook.com/www.waitakeretramline.org.nz#J/FriendsoftheMhttps://www.facebook.com/www.waitakeretramline.org.nz#J/FriendsoftheMhttps://www.facebook.com/www.waitakeretramline.org.nz#J/FriendsoftheMhttps://www.facebook.com/www.waitakeretramline.org.nz#J/FriendsoftheMhttps://www.facebook.com/www.waitakeretramline.org.nz#J/FriendsoftheMhttps://www.facebook.com/www.waitakeretramline.org.nz#J/FriendsoftheMhttps://www.facebook.com/www.waitakeretramline.org.nz#J/FriendsoftheMhttps://www.facebook.com/www.waitakeretramline.org.nz#J/FriendsoftheMhttps://www.facebook.com/www.waitakeretramline.org.nz#J/FriendsoftheMhttps://www.facebook.com/www.waitakeretramline.org.nz#J/FriendsoftheMhttps://www.facebook.com/www.waitakeretramline.org.nz#J/FriendsoftheMhttps://www.facebook.com/www.waitakeretramline.org.nz#J/Friendsofth	an email to JRedwood @ water.conz (Watercare) or http://auckland.council.phone (0g) 301 0101. Letter to CEO Of Watercare Raveen Jaduram. Good Morning Raveen, Further to the conversation earlier with your PA please find an ongoing petition from many the community regarding the closure of the Rainforest Express. Our community see this as a great loss, both from a historical and future perspective. Part of the council remit is to see a flourishing thirring Waitskere, one that builds on the beauty of our natural environment and invites people to explore its uniqueness. Please see attached on ongoing petition that in a mere 24 hours has 1,340 supporters. This is a reflection on how many people believe in keeping such a significant part of our heritage in the Waitskere's open, providing ongoing employment and tourism opportunities to the Ranges. You can find it here. https://www.changa.org/p/save-the-anidroset-sepress-save-the-rainforest-express-save-the-rainforest-sepress			✓ ✓
			express/u8457967/ecnuler=511790&utm_source=share_update&utm_edium=twitter&utm_campaign=share_twitter_responsive. https://www.facebook.com/www.waitakeretramline.org.nz#/FriendsoftheM_nukaHarbour/posts/382509241912539.	an email to JRedwood @ water.conz (Watercare) or http://auckland.council.phone (0g) 301 0101. Letter to CEO Of Watercare Raveen Jaduram. Good Morning Raveen, Further to the conversation earlier with your PA please find an ongoing petition from many the community regarding the closure of the Rainforest Express. Our community see this as a great loss, both from a historical and future perspective. Part of the council remit is to see a flourishing thirring Waitskere, one that builds on the beauty of our natural environment and invites people to explore its uniqueness. Please see attached on ongoing petition that in a mere 24 hours has 1,340 supporters. This is a reflection on how many people believe in keeping such a significant part of our heritage in the Waitskere's copen, providing ongoing employment and tourism opportunities to the Ranges. You can find it here. https://www.chango.org/s/save-the-anidroset-express-save-the-rainforest-express			✓
			express/u8457967/ecnuler=511790&utm_source=share_update&utm_edium=twitter&utm_campaign=share_twitter_responsive. https://www.facebook.com/www.waitakeretramline.org.nz#/FriendsoftheM_nukaHarbour/posts/382509241912539.	an email to JRedwood@water.conz (Watercare) or http://auckland.council.phone (09) 301 0101. Letter to CEO Watercare Raween Jaduram. Good Morning Raween, Further it my conversation earlier with your PA please find an ongoing petition from many the community greating the closure of the Rainforest Express. Our community see this as a great loss, both from a historical and future perspective. Part of the council remit is to see a flourishing thirting with greating the closure of the Rainforest Express. Our community see this as a great loss, both from a historical and future perspective. Part of the beauty of our natural environment and invites people to explore its uniqueness. Please see attached on ongoing petition that in a mere 24 hours has 1,400 supporters. This is a reflection on how many people believe in keeping such a significant part of our heritage in the Waltaker's open, providing ongoing employment and tourism opportunities to the Ranges. You can find it here highs://www.change.org/s/save-he-nainforest-express. Suve his language org/s/save-he-nainforest-express. Suve his language org/s/save-he-nainforest-express save-the-rainforest-express suve his control of the council of the			✓
		Harbour	express/u8457967/ecnuler=511790&utm_source=share_update&utm_edium=twitter&utm_campaign=share_twitter_responsive. https://www.facebook.com/www.waitakeretramline.org.nz#/FriendsoftheM_nukaHarbour/posts/382509241912539.	an email to JRedwood @ water.co.nz (Watercare) or http://auckland.council.phone (0g) 301 0101. Letter to CEO Of Watercare Raveen Jaduram. Good Morning Raveen, Further it my conversation earlier with your PA please find an ongoing petition from many the community regarding the closure of the Rainforest Express. Our community see this as a great loss, both from a historical and future perspective. Part of the council remit is to see a flourishing thirring Waitskere, one that builds on the beauty of our natural environment and invites people to explore its uniqueness. Please see attached on ongoing petition that in a mere 24 hours has 1,340 supporters. This is a reflection on how many people believe in keeping such a significant part of our heritage in the Waitskere's open, providing ongoing employment and tourism opportunities to the Ranges. You can find it here. https://www.changa.org/p/save-the-anidroset-sepress-save-the-rainforest-express-save-the-rainforest-express-save-the-rainforest-express-save-the-rainforest-express-save-the-rainforest-sepress-save-the-rainforest-express save-the-rainforest-sepress-			✓ ✓ ✓ ✓

				and the 'combined Residents and Ratepayer Group Wallakere Ranges Hertlage Area submission does NOT include me or a huge majority of people th use the Ranges or the Manukau Harbour, the Local Board which include people that live in Piha, do NOT want vision rumbers to increase, whether it be locals or tourists			√
			Friends of the Manukau Harbou	Wallakere Ranges Visitor Management Plan – Submission We have been working with the Waltakere Ranges Combined R&R Group on a submission to the Waltakere ranges Management Plan. The Submission as presented to Auckland C through the Waltakere Ranges Local Board is below or can be drownloaded HFBF			√
			Bobbie Carro	Very sad the Rainforest Express is closing. Other's thoughts ???			✓
				This is a travesty, how is this council serving the people of Auckland when they close everything? Surely a peer review of the Opus report (ex min of works) is required, unless there is an agenda of locking down the Waitakere Ranges and preventing tourism?			✓
				The Ranges are a regional park established for all Aucklanders not a select few with thoughtfulness, good planning and good facilities we can accommodate a lot diverse activities and people and still protect the Ranges' special qualities. And this means providing for the people who want to get out on the Manukau whether to fish, ski, diwe or kayak. With Auckland growing more people are going to want to enjoy the Ranges and the Harbour. By sticking our heads in the sand and pretending they're not going to come the Ranges will be damaged.			✓
			Friends of the Manukau Harbox	From Green Bay FB page re the Rainforest Express: Cathy Benfley, Please not that the report on which this decision was based is actually based on a previous report done by another company. Both reports are flawed as they rely on information given to them by Watercare. Some of this information is deficient, incorrect or subjective. The original reports had been requested and access was denied. They have been re-requested and the Ombudsman is looking into this. If every road or railway was closed because of the possibility of rock fall or silt NZ would stand still. Also, as an asset of Audeland City we have a duty to preserve this important piece of history. Funds could be available from Auckland Heritago organisations - and any work required wouldn't be \$11m.			√
				They spent \$30million on the Te Uru Te Uru Waitakere Contemporary Gallery surely the cost to keep this going wouldn't require that amount!! Is it possible to make these positions of power only open to applicants born in			✓
				Auckland? So sick of imports - from anywhere - telling Aucklander's what we must give up and accept, without consultation			✓
26/11/2014	Twitter	Jane Lee	https://twitter.com/JaneYee/status/537343672426061824.	Watercare guy just called me Jill about six times, I should've corrected him after the first - by the end of the convo it was too awkward		✓	
26/11/2014	Twitter	Aphrodite Hannah	https://wiiter.com/BettyBoopdedoo/status/537442988842952944.	Latter to CEO of Watercare Raveen Jackurantips://www.change.org/pfsave-th- rainforest-express-asue-the-rainforest- express/u/8845798?recruiter-51717908utm_source-share_update8utm_mea tum=switter8utm_campaign=share_twitter_responsive .via @ Change.			√
27/11/2014	Facebook	Pakuranga Rotary Club	https://www.facebook.com/576785002358711/posts/767806793258530.	Monday 1st December 2014. This week's Speaker is our own David Worsnop, David grew up on the shores of Pamurus Basin and the early years of salling, anytime the tide was in, has had a significant impact on his life so far David had had a series of senior business roles in the New Zealand operations of Alstom. Transfield and Hastie Group, His more recent roles have been as the Operations Manager of Vestor and more recently. Watercare.		√	
27/11/2014	Twitter	Allaboutauckland.com	https://twitter.com/allaboutAKL/status/537708462353182720.	Manager of Vector and more recently. Watercare Penny hits out at WaterCare using restrictions for bad debtors.			✓
27/11/2014	Twitter	Allaboutauckland.com	https://twitter.com/allaboutAKL/status/537709121454485504.	Penny says Councillors are where the buck stops with WaterCare.		✓	
27/11/2014	Twitter	Bob Dey	https://twitter.com/bobdey/status/537710541159284736.	Penny Bright going to court over Auckland Council rates assessments, and expects Watercare to take her to court for unclamping water block		✓	
27/11/2014	Twitter	Ben Ross	https://twitter.com/BenRoss_AKL/status/537710877470773249.	Penny Bright suing Council and Watercare (again).			✓
27/11/2014	Twitter	Damien Spurdle	https://twitter.com/DamienSpurdle/status/537710758717452288.	What dump will there be today to try to distract the public this fiasco?		✓	
28/11/2014	Change.org	Ben Ross	https://www.change.org/p/save-the-rainforest-express-save-the-rainforest-express-u/8867386	(8 DamienSpurdle The Governing Body of Auckland Council as especially Penny Bright taking them and Watercare to Court 2,000 supporters to keep the Rainforest Express. In only a few days we have reached 2,000 supporters. Thanky out of this. I have emailed Raveen Jaduram and his PA at Watercare, and although I was told that I would hear something back yesterday. I haven T. Please don't lose faith we can only keep getting support and find other channels to voice our opinion about the Rainforest Express closure. I have also contacted the Western Leader. Thanks again everyone.	t	√	✓
28/11/2014	Transportblog.co.nz		http://transportblog.co.nz/2014/11/28/housing-accord-first-year-results/.	Housing Accord first year results. The results for the first full year of the Housing Accord between the government and Auckland Council have just been released Developers are keen on the "one stop shop" where taskeholders such as Auckland Transport, NZTA, Watercare and the council consents team are all available to talk through the issues, and the consent process has been streamlined. Perhaps these are things that the council should have gotten going itself anyway, but maybe it needed a nuigle from the government.		✓	
28/11/2014	Restless-kiwi.blogspot.co.nz		http://restless-kiwi.blogspot.co.nz/2014/11/day-25-auckland-to- manakau.html	Follow the adventures of Kristine as she attempts to complete the Te Azraca Tr. a continuous 3,000km walking track from Cape Rianga to Bluff, New Zealad. Day 25. Auckland to Manukau The trail then joined a gravel road and followed this for 7 km along the Watercare Track which is refurbished land from the old sewanae Instantent area.		✓	
28/11/2014	Twitter	Western Leader	https://twitter.com/WesternLeader/status/538121314100600832.	The Rainforest Express and the Harvey Stewart locomotive are no longer. Watercare is permanently closing the http://fb.me/1FUWMY3vq		✓	
				Totals (including comments):	5	47	50 B13

INFRASTRUCTURE GROUP DASHBOARD CAPITAL EXPENDITURE

			Total Project					SS	
			Performance	Annua	l Project Performar	nce	Quality	Time / milestones	
SAP Code	Project / Programme Name	Stage 1 Capex Out Turn Cost	Current Forecast	Forecast	Budget	Budget Variance	Scope/ Quality	Time / n	
ater Projects (>\$	2m)								
C-10049P C-11619	Hunua No 4 Programme North Harbour Watermain Duplication		375,876 240,011	53,928 8,269	49,780 9,100	(4,148) 831			
C-12205	Huia WTP Upgrade		232,315	235	700	465			
C-12066	Huia No 1 Watermain Replacement	42,103	42,078	508	450	(58)			
C-11998 C-11232P	Runciman Rd Reservoir North Franklin Programme	40,007	40,011 24,978	179 2,160	175 787	(4) (1,373)			
C-10183	Ardmore rapid restart & sludge handling	-	18,700	3,094	3,005	(89)			
C-12278	W300.36 Albany Pinehill WM & PS	14,850	14,828	717	983	266			
C-11980 C-10369	Waikato Expansion to 150MLD Domain No. 2 Watermain		11,902 8,886	3,450 302	2,000 300	(1,450) (2)			
C-10370	Mt Hobson Upgrade	-	6,189	206	185	(21)			
C-11681 C-11981	Albany Second Reservoir Riverhead Reservoir	-	5,445 5,700	3,048 2,559	3,230 3,442	182 883			
C-11981	Sanderson Rd Water Treatement Plant	-	9,185	727	2,345	1,618			
C-11792	St Heliers No.1 Watermain Duplication	-	2,971	1,638	2,658	1,021			
C-12220 C-11995	Mt Albert Level of Service Upgrade Waikato VSD Replacements	2,900	1,836 2,104	1,795 1,619	2,830 600	1,035			
C-11995	Water Projects >\$2m		1,043,017	84,434	82,570	(1,019)			_
	•								
	Other Water Projects		409,653	12,323	15,647	3,323			
C-12112	I000 Water Capitalised Interest			8,224	8,967	743			
	Total Water Projects		1,452,669	104,982	107,185	2,203			
astewater Projec C-10006	tts (>\$2m) Central Interceptor Feasibility Design		959,044	7,401	7,178	(223)			
C-10017	Biosolids Puketutu Rehabilitatn		172,629	3,500	3,500	(0)			
C-11436	Northern Interceptor - Stage 1	-	147,267	2,692	3,020	328			
C-11077 c-12212	Mangere WWTP BNR Capacity Mangere WWTP Solids Stream Upgrade		122,000 74,800	14,848 1,429	14,925 1,430	77 1			
C-11983	Rosedale WWTP Expansion Project		63,730	2,377	2,658	281			Í
C-11923 C-11827	T200.FDC1 Upgrade Pukekohe WWTP Pukekohe Trunk Sewer Upgrade	59,000	58,958 32,928	2,120 1,071	2,070 2,070	(50) 999			
C-11207	Howick Diversion		30,985	4,965	5,465	500			ĺ
C-12001	Snells Algies WWTP Ocean Outfall	-	19,520	914	1,000	86			
C-11421 C-12003	Fred Thomas Drive WW PS & Storage Tank Otara Sewer System Upgrade TS5		18,746 18,309	4,349 842	4,349 1,387	0 545			
C-10976	Pt England Storage Tank & Br Sewer	-	17,743	630	514	(116)			
C-11769	Orewa West Wastewater Network	-	14,866	8,389	3,312	(5,077)			
C-10147 C-12192	Mangere WWTP Digester 8 Wynyard Quarter Wastewater Pump Station	14,036	14,234 12,887	937 769	950 300	13 (469)			
C-10925	Kohimarama Storage Tank & Branch Sewer	-	13,429	5,297	8,196	2,899			
C-11470	Glen Eden Storage & Pipe Upgrade	-	13,489	1,841	2,763	922			
C-11281 C-10098	Army Bay WWTP Outfall Upgrade Pakuranga Rising Main DPS028	-	15,362 12,329	242 4,028	90 3,630	(152) (398)			
C-11067	North Shore PS09 rising main	-	11,323	3,404	2,754	(650)			
C-10922	Wairau (HSPS05) Rising Main Replacement	-	10,863	4,597	3,085	(1,511)			
C-10952 C-11472	Helensville WWTP Upgrade Sidmouth WW PS Mairangi Bay Upgrade	-	8,358 8,224	2,328 34	3,626 1,474	1,298 1,440			
C-11472	Manukau North Future Upgrades	-	6,427	1,542	3,622	2,080			
C-11539	Eastern Interceptor Rehab Prgm - Stg 1	-	7,365	1,481	858	(622)			
C-10923	Upgrade of North Shore TS8	-	5,974	646	817	171			
C-11423 C-11290	Rosedale WWTP Cogeneration Upgrade Orakei Main Sewer Rehabilitation MH21-19		5,425 4,306	3,355 754	4,121 0	766 (754)			
C-11216	Eastern Interceptor Pipe Bridge #1 Repl	-	4,200	1,074	1,542	468			
C-11474	Sunnynook Road Sewer Upgrade	-	3,323	2,642	2,293	(349)			
C-11467 C-11338	Tamaki South East Extension New Gravity Sewer Miranda Reserve		3,566 3,490	2,252 1,243	2,781 170	529 (1,073)			
C-11711	Mangere WWTP Cogeneration Replacement	-	2,743	-420	0	420			
C-10277	Reconstruction of Eastern Interceptor	-	2,756	536	239	(297)			
C-11813 C-11569	Mangere WWTP Rehab.Prim.Sed Tks 11 & 12 Branch 1 Rehabilitation B01023 to B01025		2,844 2,255	2,579 1,351	1,321 300	(1,258) (1,051)			
C-12338	N100.101 Local Sewer Planned Replacement	3,000	2,501	2,501	2,502	1			
C-11234	Blackbridge Pump Station 37 Upgrade	-	1,952	329	0	(329)			
C-11991 C-12199	Add'l Local Wastewater Network Renewals Northern Networks Generator Connections		1,739 2,143	218 1,011	50 430	(168) (581)			
C-12199	Pump Station CI Pipework Replacement	-	1,750	1,464	1,046	(418)			
	Wastewater Projects >\$2m		1,936,778	103,565	101,838	(1,727)			
	Other Wastewater Projects			34,449	33,451	(998)			
2113	J000 Wastewater Capitalised Interest			6,797	6,044	(752)			
-	Total Wastewater Projects		2,449,165	138,014	135,289	(2,724)			
er Infrastructur	e Projects								
C-10126	Networks Controls Upgrade		19,939	2,576	3,000	424			
	Other Infrastructure Projects		122,664	38,125	32,550	(5,575)			
TAL INFRAS	STRUCTURE		4,044,437	283,697	278,024	(5,673)			
Infrastructure, i	ncluding Capital Interest		220,864	37,429	51,287	13,858			
ΓAL ALL			4,265,301	321,126	329,311	8,185			
Tota	al Infrastructure Capex Budget versus YTD Actual	WSL	Month	Υ	ear to Date				
10te		Capex			5		Ti	raffic Ligi	ht
1	278,024	Summ	Actual	Actual	Budget	Variance	;	Summary	1
0,000		Total Water p	10,868	48,343	48,436	93			
		Total Wastev	9,817	48,851	54,214	5,363			
0,000		Demolition	4	14	50	36			
		Total ECS Pr	1,135	5,021	5,757	736			
0,000		Total New De	530	2,843	3,660	817			
+	118,643	Other Infrast							
00,000	110,994		(76)	-20	0	20			
-		Capitalised Ir	1,179	5,942	6,525	583			
60,000		TOTAL INFR	23,457	110,994	118,643	7,648			
	20,879	Total Operati	1,563	5,380	12,618	7,238			
0	23,169	Total Facilitie	1	167	0	(167)			
Fr. 73	1 1 1 1 1 1 1 1 1 1 1 1 1 1 1 1 1 1 1	Shared Servi	375	2,087	7,119	5,032			
\$								إ	4
		Laboratory +	46	186	550	364	Scope	Time	Ca
Г	→ YTD Budget → YTD Actual → → New Average required Accum	TOTAL ALL	1,985 25,441	7,821 118,815	20,287 138,930	12,467 20,115			

Local Board Interaction

Local Board	Chair	Deputy Chair	Oct-14	Nov-14	Dec-14
Albert - Eden	Peter Haynes	Glenda Fryer		Notification of Rain Forest Express closure (24 Nov)	
Devonport - Takapuna	Mike Cohen (4 November 2013 to 4 May 2015) Joseph Bergen Watercare Rep (5 May 2015 to end of the 2013-2016 term)	Joseph Bergen – (4 Nov 2013 to 4 May 2015) Grant Gillion (5 May 2015 to end of the 2013- 2016 term)	Letter from Chief Executive re water & wastewater bylaw review (6 Oct). Attended briefing on Spatial priorities and the draft Infrastructure Strategy (2 Oct). Feedback provided on public attendance at local boards workshops.	Notification of Rain Forest Express closure (24 Nov)	
Franklin	Andy Baker	Jill Naysmith	Letter from Chief Executive re water & wastewater bylaw review (6 Oct). Pukekohe WWTP open evenings invite (2 Oct). Pukekohe WWTP Consents open day (14,16 Oct). Info on Dam water contamination (14 Oct). Update on wastewater project work at Beachlands (16 Oct)	Local Board services celebration re Southern Local Board Plans (14 Nov). John Redwood met Malcom Bell to discuss local issues (20 Nov). Notification of Rain Forest Express closure (24 Nov). Liaison with Chair re grazing around Drury water pump station (26 Nov).	
Great Barrier	Izzy Fordham	Susan Daly			
Henderson - Massey	Vanessa Neeson	Shane Henderson	Letter from Chief Executive re water & wastewater bylaw review (6 Oct).	Notification of Rain Forest Express Closure (24 Nov)	
Hibiscus and Bays	Julia Parfitt	Greg Sayers	Attended briefing on Spatial priorities and the draft Infrastructure Strategy (2 Oct). Letter from Chief Executive re water & wastewater bylaw review (6 Oct). Local Board representative briefing re Mairangi Bay Christmas parade (6 Oct). Site meeting with Te Herenga Waka o Orewa Marae relocation in Silverdale (21 Oct).	Update and project flyer sent on works in Mairangi Bay (5 Nov). Workshop briefing on water and wastewater bylaw (5 Nov). Information sent to Chair re cleaning of the coastal walkway over the sewer main (11 Nov). Notification of Rain Forest Express closure (24 Nov)	Site visit at Mairangi Bay Pump Station re proposed road relocation as part of Reserve Management Plan and pump station upgrade (5 Dec)
Howick	David Collings	Adele White	Letter from Chief Executive re water & wastewater bylaw review (6 Oct). Local Board briefing on Howick wastewater diversion project (16 Oct).	Project liaison updates to Jenni Wild (AT) and local board (20 Nov). Notification of Rain Forest Express Closure (24 Nov). Local wastewater upgrades project information flyer (Nov 25).	
Kaipatiki	Kay McIntyre	Ann Hartley	Letter from Chief Executive re water & wastewater bylaw review (6 Oct). Attended briefing on Spatial priorities and the draft Infrastructure Strategy (2 Oct)	Notification of Rain Forest Express closure (24 Nov). Workshop briefing on water and wastewater bylaw (27 Nov). Information on fat blockage and overflow to local stream in Highbury (25 Nov), Anin Nama and Brent	Infrastructure Committee Briefing (17 Dec).

APPENDIX D

Local Board	Chair	Deputy Chair	Oct-14	Nov-14	Dec-14
				Evans to meet community representative as a follow up (28 Nov).	
Mangere - Otahuhu	Lydia Sosene	Carrol Elliott	Letter from Chief Executive re water & wastewater bylaw review (6 Oct). General workshop briefing (17 Oct)	Dave Moore (Hunua 4 watermain project manager) liaison with Chair re local works (11 Nov). Local Board services celebration re Southern Local Board Plans (14 Nov). Notification of Rain Forest Express closure (24 Nov). Mangere WWTP Community Liaison Group – attended by Local Board representatives (28 Nov)	Mangere workshop and site visit (15 Dec) (Involves Operations and Major Projects staff)
Manurewa	Angela Dalton	Simeon Brown	Letter from Chief Executive re water & wastewater bylaw review (6 Oct). Information re resolution on Mangere monitoring (26 Oct)	Local Board services celebration re Southern Local Board Plans (14 Nov). Notification of Rain Forest Express closure (24 Nov)	Mangere workshop and site visit (15 Dec) (Involves Operations and Major Projects staff)
Maungakiekie - Tamaki	Simon Randall	Chris Makoare	Letter from Chief Executive re water & wastewater bylaw review (6 Oct). Further details on bylaw sent to Chairman.	Site meeting at Van Dams Lagoon re changes to project scope (5 Nov). Notification of Rain Forest Express closure (24 Nov). Eastern Interceptor, Van Dammes Lagoon site visit re project variation (28 Nov).	Mangere workshop and site visit (1 Dec) (Involved Operations and Major Projects staff).
Orakei	Desley Simpson	Mark Thomas, Kit Parksinson, Colin Davis (Watercare Rep)	Letter from Chief Executive re water & wastewater bylaw review (6 Oct). Madills Farm Storage Tank Open Day (18 Oct). Ridell Rd Reserve Storage Tank site visit (14 Oct). Update on St Heliers water main works (15 Oct).	Discussion re Orakei Coastal Walkway clean-up by Harbour Clean-up Trust (12 Nov). Notification of Rain Forest Express closure (24 Nov). Information re works in Ridell Rd Reserve in response to questions from local board member (26 Nov). Correspondence with Parks Portfolio Holder on Kohimarama field reinstatement (26 Nov).	
Otara - Papatoetoe	Fa'anānā Efeso (Efeso) Collins	Ross Robertson	Letter from Chief Executive re water & wastewater bylaw review (6 Oct).	Local Board services celebration re Southern Local Board Plans (14 Nov). Notification of Rain Forest Express closure (24 Nov)	
Papakura	Bill McEntee	Michael Turner	Letter from Chief Executive re water & wastewater bylaw review (6 Oct).	Notification of Rain Forest Express Closure (24 Nov)	
Puketapapa	Julie Fairey	Harry Doig	Letter from Chief Executive re water & wastewater bylaw review (6 Oct).	Workshop briefing on water and wastewater bylaw (6 Nov). Notification of Rain Forest Express closure (24 Nov)	Mangere workshop and site visit (1 Dec) (Involved Operations and Major Projects staff).
Rodney	Brenda Steele	Stephen Garner	Letter from Chief Executive re water & wastewater bylaw review (6 Oct). Attended	Community liaison meeting re Helensville wastewater treatment plant – attended by	Rodney Local Board's Transport, Planning and Infrastructure Committee

APPENDIX D

Local Board	Chair	Deputy Chair	Oct-14	Nov-14	Dec-14
			briefing on Spatial priorities and the draft Infrastructure Strategy (2 Oct)	Local Board representatives (11 Nov). Workshop briefing on water and wastewater bylaw (13 Nov). Notification of Rain Forest Express closure (24 Nov). Heads up on proposed upgrades for the Snells Algies wastewater treatment plant and outfall (26 Nov). Draft water and wastewater bylaw distributed along with response to questions from the workshop (28 Nov.)	workshop re Algies Bay wastewater (15 Dec)
Upper Harbour	Brian Neeson (4 November 2013 to 4 May 2015) Lisa Whyte (5 May 2015 to end of the 2013-2016 term)	Lisa Whyte (4 November 2013 to 4 May 2015) Brian Neeson (5 May 2015 to end of the 2013- 2016 term)	Letter from Chief Executive re water & wastewater bylaw review (6 Oct). Attended briefing on Spatial priorities and the draft Infrastructure Strategy (2 Oct)	Workshop briefing on North Harbour No. 2 watermain and Northern Interceptor (11 Nov). Notification of Rain Forest Express closure (24 Nov). Draft water and wastewater bylaw distributed (27 Nov).	Briefing on Water and Wastewater Bylaw (2 Dec)
Waiheke	Paul Walden	Shirin Brown	General workshop briefing on wastewater servicing (3 Oct), subsequent feedback also received from the Local Board. Letter from Chief Executive re water & wastewater bylaw review (6 Oct). Attended briefing on Spatial priorities and the draft Infrastructure Strategy (2 Oct)	Correspondence and feedback on wastewater servicing (12 Nov). Notification of Rain Forest Express closure (24 Nov).	
Waitakere Ranges	Sandra Coney	Denise Yates	Letter from Chief Executive re water & wastewater bylaw review (6 Oct).	Discussion with Local Board Services staff re dedicated workshop on Huia water treatment plant upgrade and associated works. Notification of Rain Forest Express closure (24 Nov)	
Waitemata	Shale Chambers	Pippa Coom	Letter from Chief Executive re water & wastewater bylaw review (6 Oct). Auckland Transport and Watercare workshop re Franklin Road upgrades (7 Oct).	Attendance at public open days re Franklin Road (5 & 8 Nov). Notification of Rain Forest Express closure (24 Nov)	
Whau	Catherine Farmer	Susan Zhu	Letter from Chief Executive re water & wastewater bylaw review (6 Oct). Workshop briefing on water and wastewater bylaw (29 Oct).	Notification of Rain Forest Express closure (24 Nov)	
Manukau Harbour Forum	Jill Naysmith			Discussion with Local Board Services staff re presentation to Forum on Mangere WWTP and Manukau Harbour in early 2015.	

APPENDIX D



27 November 2014

Mr David Clarke Chair Watercare Services Limited BY EMAIL

Tēnā koe David

RE: Letter of Expectation for 2015/2016

Auckland Council continues to value the important contribution Watercare makes towards the vision of Auckland becoming the world's most liveable city, through the delivery of the Auckland Plan. This Letter of Expectation is intended to provide direction on issues that are important to Auckland Council, and to assist in the development of Watercare's 2015-2018 Statement of Intent (SOI).

Issues of importance

Engaging with councillors

Working to no surprises is an important principle for the council group. In all matters that are of material consequence, councillors should be made aware of key risks and issues.

Working together

The council and its CCOs are one group working together for Auckland. It is expected that Watercare will continue to work in a collaborative manner with the wider group to ensure that its policies and decisions represent the best interest of the council group, and ultimately the ratepayer.

CCO review

The CCO Review is an important opportunity to assess the structure under which our activities are delivered, the governance arrangements and how the council group works better together. We request that Watercare continues to support the work undertaken by the review.

Delivering value for money

Delivering value for money to the ratepayers of Auckland is critical. Watercare should continue its prudent financial management.

Council plans and policies

Watercare will continue to have an important role in the implementation of key council strategies and policies. We expect Watercare's support in these areas, with particular focus on environmental policies and urban amenity.



Public engagement and satisfaction

Public engagement and satisfaction is important to the council group. We expect this to be a on-going focus for Watercare.

Working with Local Boards

Local Boards play an important role in communicating and advocating community preferences and needs. In developing work plans, we request that Watercare continues to engage with, and consider the views of Local Boards.

Direction for the development of the 2015-2018 Statement of Intent

Key strategic priorities

At the outset of developing the LTP, focus was placed on the Auckland Plan transformational shifts. In developing work plans for inclusion in the SOI, focus should be placed on supporting Auckland Plan transformational shifts.

The Watercare work programmes should continue to support growth, including the geographic priorities and special housing areas.

Long-term Plan 2015-2025

In finalising the LTP, the financials should reflect similar pricing increases (including Infrastructure Growth Charges) as per council rates increases and prudent debt management and the implementation of an actively managed water demand management programme.

Contributing to Māori well-being and Māori outcomes

Promoting Auckland's Māori identity as Auckland's point of difference in the world and lifting Māori social and economic well-being are council priorities. To achieve this, we expect support from Watercare on the council's responsiveness and continued contribution to Māori well-being. In particular, infrastructure support and technical advice on marae development and papakāinga housing. This contribution should be outlined in Watercare's strategic priorities, work programme, and performance measurement in the SOI.

Nāku noa, nā

LEN BROWN

MAYOR OF AUCKLAND

cc. Deputy Mayor Penny Hulse, Chair, CCO Governance and Monitoring Committee

cc. Stephen Town, Chief Executive, Auckland Council

cc. Raveen Jaduram, Chief Executive, Watercare Services Limited

Report to the Board of Watercare Services Ltd

Subject: Application of Sodium Fluoroacetate (1080) in the Hunua

Catchments

Date: 3 December 2014

1. Background

The Hunua Ranges is the largest forest in mainland Auckland, and while the majority of the Hunua Ranges sits within the Waikato Regional Council jurisdiction, the regional park is owned by Auckland Council. Auckland Council has the responsibility for the management and pest control of this park.

The Hunua Ranges is home to the only naturally occurring population of kokako in mainland Auckland. It is also the habitat for a number of rare and endangered fauna and flora. Monitoring in the Hunua Ranges is showing extremely high rat and possum populations, which is placing great pressure on the unique wildlife habitat and high ecological values of the park.

Auckland Council have determined that the current strategy for pest management is ineffective and that an aerial application of 1080 (Sodium Fluoroacetate) is required to manage pest numbers.

The Regional Strategy and Policy Committee of Auckland Council voted to approve this change in pest management on 9 October 2014. As it is an aerial application, approval from the Ministry of Health, through the Medical Officer of Health is required.

The timing of the application is scheduled for August – September 2015.

2. Watercare Response

The Hunua Ranges provides up to 65% of Auckland's drinking water through four reservoirs, therefore Watercare is an affected party, and has been in consultation with Auckland Council on this matter. As the landowner, Auckland Council are required by the Lease Agreement with Watercare not to undertake any activities that may adversely impact on the water supply.

Watercare will ensure significant controls are implemented during this programme to reduce the risk of contamination of the water. The controls will include:

- Application to a single catchment at a time
- Each reservoir will be isolated from supply during the application
- There will be a minimum 200m setback from the top water level of each reservoir
- Helicopters will not be able to fly across the reservoir
- Staff will be positioned on the reservoir to confirm no product is applied directly to the water
- Pre application monitoring and post application monitoring at a number of points within the reservoir will be undertaken.

Prior to the application occurring, agreement with the Medical Officer of Health will be reached on the location, frequency and conditions for obtaining Medical Officer of Health approval for the return to service of each reservoir. It is Watercare's expectation that a reservoir will only be returned to service if all sample results are at "not detected" limits for 1080.

3. Potential Risks to Watercare

In 2011, the Parliamentary Commissioner for the Environment evaluated the use of 1080 for pest control. The report (available on request) concluded that Parliament does not support a moratorium on 1080. However, there remain some risks to Watercare that will arise from an application, and are discussed below.

Adverse Impact on Raw Water Quality and Environment

1080 naturally breaks down in the environment and does not leave permanent residues in the water, soil, plants and animals. If 1080 enters the water, it will break down into non-toxic by-products within two to six days. Therefore by having the lake isolated over the course of the application, this risk will be mitigated.

There is the potential for by-kill of animals, in particular birds and dogs, from an application of 1080. Improvements have been made to the bait design to make them less attractive to non-targeted animals, and the amount of bait applied, but it is inevitable that there will be a level of by-kill associated with the operation. This will be an issue for Auckland Council to manage.

Adverse Impact on Drinking Water Quality

The controls proposed, associated sampling regime (funded by Auckland Council), coupled with the rapid degradation of any 1080 that enters a waterway will ensure that there will be no adverse impact on drinking water quality supplied from Ardmore WTP.

Loss of Supply Capacity Due to Lake Isolation

Lakes will be isolated over the course of the application, with flow balancing among the remaining available Hunua sources to ensure flows into Ardmore WTP remain stable. These short term isolations have no impact on the yield of the system, as the short term over abstraction can be mitigated by a period of under abstraction. Further mitigation of this risk is achieved by having this application occur in the period of low demand, and when lakes will be recharging.

Additional Costs due to Increased Usage of Waikato WTP

If lakes are required to be isolated for an extended period, then increased use of Waikato WTP will be required to minimise the impact on system storage. Based on making up a shortfall of 50,000m³/day, additional operating costs of approximately \$8,000 per day will be incurred.

Reputational Damage

There will need to be full disclosure of all results to maintain transparency with the public and prevent reputational damage occurring. The return to service of isolated lakes will need to be communicated, along with the fact that the Medical Officer of Health has approved this.

4. Next Steps

Auckland Council have begun the preparation of an operation plan for the application, along with commencing consultation with the wider community, all affected parties and the regulator to enable the target application date to be meet. Included in this process is ongoing reporting to Councillors.

Watercare continues to work with Auckland Council on ensuring that our requirements (as per Section 2) for this operation are included in the operational plan.

Watercare has begun preparation of an Approval Plan for this application, which will be submitted to the Medical Officer of Health for approval. The Plan will detail the staging of the application, the controls to be applied, sampling locations, frequency of sampling and what the process will be for requesting a lake to be returned to service.

Regular updates will be provided, to ensure the Board is fully informed on this proposed operation.

5. Recommendation

It is recommended that the Board receives the report.

Report prepared by:	Reviewed by:	Approved for submission by:
The		
S Cunis Operations Manager Water Supply	D Worsnop Chief Operations Officer	R Jaduram Chief Executive